

Emerging Market Macro Insights

Monthly report



July 2024



Wim Vandenhoeck Senior Portfolio Manager



Thomas ReynoldsAssociate Product Manager

Overview

- We highlight six conditions that we believe create an attractive entry point for EM local debt investments, and believe those conditions are intact.
- Current high local interest rates, the prospect of a softer US dollar, and widespread falling inflation and monetary easing are among the factors that create an attractive backdrop for EM local debt, in our view.
- Idiosyncratic differences in growth and macroeconomic performance should create a diverse and lucrative opportunity set for EM local debt in the second half of 2024.

This document is for Professional Clients/ **Qualified Clients/Sophisticated Investors only** in Dubai, Jersey, Guernsey, the Isle of Man, Ireland, Continental Europe (as defined in the important information at the end) and the UK; for Institutional Investors only in the United States, for Sophisticated or Professional Investors in Australia; in New Zealand for wholesale investors (as defined in the Financial Markets Conduct Act); for Professional Investors in Hong Kong; for Qualified Institutional Investors in Japan; in Taiwan for Qualified Institutions/ Sophisticated Investors; in Singapore for Institutional/Accredited Investors; for Qualified Institutional Investors and/or certain specific institutional investors in Thailand: The document is restricted to Institutional Investors and Advisors in Canada. It is not intended for and should not be distributed to or relied upon by the public or retail investors. Please do not redistribute this document.

Six reasons why EM local debt could now provide an attractive entry point

Market pulse

Monetary easing around the world continues to boost prospects for emerging market (EM) local debt, in our view, as it unlocks idiosyncratic investment opportunities. With further monetary easing likely, we believe differences in growth and macroeconomic performance should create a diverse and lucrative opportunity set for EM local debt in the second half of 2024. We believe attractive income generation opportunities and stronger growth dynamics relative to developed markets should provide multiple tailwinds for the EM asset class.

As we approach the beginning of the US Federal Reserve (Fed) easing cycle, we believe EM central banks will be able to focus more on the domestic dynamics driving their monetary policies than the external shocks that occurred in the first half of the year. As we transition to this phase of the cycle, we expect interest rates to vary more due to domestic policies than foreign exchange rates, which will likely be more influenced by the performance of the US dollar.

Overall, we expect a favorable environment for EM local debt in the second half of 2024, as the Fed easing cycle begins and a soft landing takes hold in the US and globally. In this scenario, we would expect the US dollar to weaken as the Fed cuts rates, allowing EM currencies to offer an additional potential source of return.

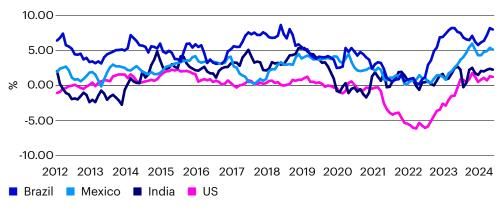
Spotlight: Charting the case for EM local debt

Below, we highlight six market conditions that we believe create an attractive entry point for EM local debt investments. We believe these conditions currently hold and should lead to a positive backdrop for EM local debt in the coming months.

1. High EM rates and disinflation

Current or future high nominal EM interest rates, with potentially high real interest rates, present a unique opportunity for investors, in our view. High real yields can indicate a positive economic outlook and monetary tightening.

Figure 1: The strength of the US economy, the Fed's policy stance and global capital flows have kept real EM yields high



Source: Bloomberg L.P. Data from Jan. 31, 2012 to May 31, 2024.

EM central banks have followed orthodox policies by hiking rates early to control inflation. They have already started cutting rates and the European Central Bank cut rates for the first time in June.

Figure 2: EM disinflation has continued in 2024 but at a slower pace

10.00

8.00

8.00

8.00

4.00

■ Core ■ Headline

2019

2020

2.00

0.00

Source: National statistical agencies, J.P. Morgan. Excludes China and Turkey. Data from Dec. 31, 2019 to June 30, 2014. Forecasts thereafter.

2021

2022

2023

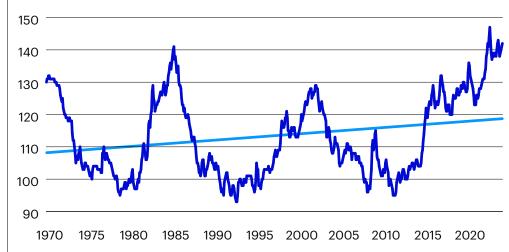
2024

2. Weak US dollar

We expect the US dollar to begin to weaken this year as the Fed begins cutting interest rates. During periods of US dollar weakness, we expect EM currencies to outperform developed market currencies.

Figure 3: The US dollar is close to its 50-year high on a real effective exchange rate basis

US dollar real effective exchange rate (index level vs. trend line)



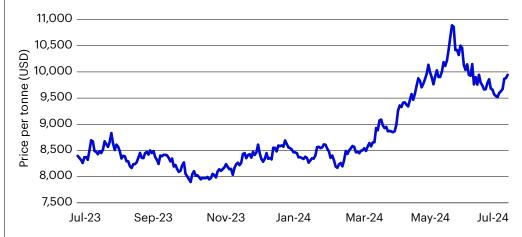
Source: Bank of America. Data from Jan. 31, 1970 to April 30, 2024.

3. Stable to higher commodity prices

Commodities are essential to the economic growth of EM countries. Exporting commodities are a major source of income and have the potential to bring in substantial foreign investment. Commodity prices are still higher than pre-pandemic levels and seem to be stabilizing at elevated levels.

Figure 4: The price of copper has increased significantly over the past year and the push for renewable energy and technology should further boost demand

Copper LME Price

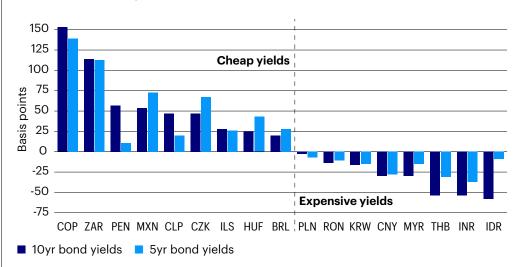


Source: Bloomberg L.P. Data from July 3, 2023 to July 5, 2024. LME is London Metal Exchange.

4. Attractive valuations

Increased EM yields have made EM duration more attractive, in our view, especially outside of Asia. Current differentials between developed and EM interest rates also present a potential opportunity for investors.

Figure 5: 10-year EM yields have sold off this year, causing large deviations from estimated fair value yields

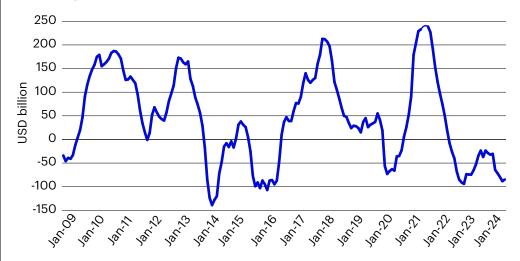


Source: JP Morgan, Bloomberg Finance L.P., Haver Analytics. Data as of April 6, 2024.

5. Extreme bearishness toward emerging market assets

We believe current bearish sentiment toward EM local bonds has created an attractive entry point for investors, in terms of valuation.

Figure 6: Amid macroeconomic uncertainty and high US yields, EM outflows as a whole have been modestly negative year-to-date, but we may be entering an inflection point



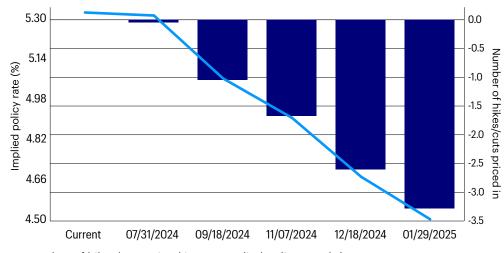
■ EM Bond and equity fund inflows, USD billion, 12-month cumulative

Source: J.P. Morgan, EPFR. Data from Jan. 31, 2009 to May 31, 2024.

6. More predictable path for US financial conditions, especially interest rates

We believe the Fed will cut rates twice this year, which should provide room for EM central banks to cut, as most of their economies are experiencing robust growth and disinflation.

Figure 7: As US inflation slows and the labor market shows signs of weakening, the bond market is pricing Fed rate cuts starting in September



■ Number of hikes/cuts priced in ■ Implied policy rate (%)

Source: Bloomberg L.P. Data as of July 24, 2024.

Conclusion

We expect EM local debt to enjoy a favorable environment in the second half of 2024. The strength and resilience of the US economy has kept many investors away from the EM asset class, resulting in outflows but leading to attractive valuations, in our view. With US inflation moderating and the labor market softening, market expectations are building that the Fed will begin cutting rates in September. We expect two Fed rate cuts this year, which should provide a tailwind for EM central banks whose economies are enjoying solid growth and falling inflation. In addition, we expect the US dollar to begin to weaken as the Fed begins reducing rates, which should benefit EM debt investors.

Investment risks

The value of investments and any income will fluctuate (this may partly be the result of exchange rate fluctuations) and investors may not get back the full amount invested.

Fixed-income investments are subject to credit risk of the issuer and the effects of changing interest rates. Interest rate risk refers to the risk that bond prices generally fall as interest rates rise and vice versa. An issuer may be unable to meet interest and/or principal payments, thereby causing its instruments to decrease in value and lowering the issuer's credit rating.

Non-investment grade bonds, also called high yield bonds or junk bonds, pay higher yields but also carry more risk and a lower credit rating than an investment grade bond.

The risks of investing in securities of foreign issuers, including emerging market issuers, can include fluctuations in foreign currencies, political and economic instability, and foreign taxation issues.

The performance of an investment concentrated in issuers of a certain region or country is expected to be closely tied to conditions within that region and to be more volatile than more geographically diversified investments.

Important information

This document is for Professional Clients only in Dubai, Jersey, Guernsey, Isle of Man, Ireland, Continental Europe (as defined below) and the UK; for Qualified Clients/Sophisticated Investors in Israel; for Institutional Investors only in the United States, for Sophisticated or Professional Investors in Australia; in New Zealand for wholesale investors (as defined in the Financial Markets Conduct Act); for Professional Investors in Hong Kong; for Qualified Institutional Investors in Japan; in Taiwan for Qualified Institutions/Sophisticated Investors; in Singapore for Institutional/Accredited Investors; for Qualified Institutional Investors and/or certain specific institutional investors in Thailand; in Canada, this document is restricted to Institutional Investors and Advisors. It is not intended for and should not be distributed to, or relied upon by, the public or retail investors. Please do not redistribute this document.

For the distribution of this document, Continental Europe is defined as Austria, Belgium, Denmark, Finland, France, Germany, Greece, Italy, Luxembourg, Liechtenstein, the Netherlands, Norway, Portugal, Spain, Switzerland and Sweden. This does not constitute a recommendation of any investment strategy or product for a particular investor. Investors should consult a financial professional before making any investment decisions. By accepting this material, you consent to communicate with us in English, unless you inform us otherwise.

This overview contains general information only and does not take into account individual objectives, taxation position or financial needs. Nor does this constitute a recommendation of the suitability of any investment strategy or product for a particular investor. Investors should consult a financial professional before making any investment decisions. It is not an offer to buy or sell or a solicitation of an offer to buy or sell any security or instrument or to participate in any trading strategy to any person in any jurisdiction in which such an offer or solicitation is not authorized or to any person to whom it would be unlawful to market such an offer or solicitation. It does not form part of any prospectus. While great care has been taken to ensure that the information contained herein is accurate, no responsibility can be accepted for any errors, mistakes or omissions or for any action taken in reliance thereon.

The opinions expressed are that of Invesco Fixed Income and may differ from the opinions of other Invesco investment professionals. Opinions are based upon current market conditions, and are subject to change without notice. As with all investments, there are associated inherent risks. Please obtain and review all financial material carefully before investing. Asset management services are provided by Invesco in accordance with appropriate local legislation and regulations.

This material may contain statements that are not purely historical in nature but are "forward-looking statements." These include, among other things, projections, forecasts, estimates of income, yield or return or future performance targets. These forward-looking statements are based upon certain assumptions, some of which are described herein. Actual events are difficult to predict and may substantially differ from those assumed. All forward-looking statements included herein are based on information available on the date hereof and Invesco assumes no duty to update any forward-looking statement. Accordingly, there can be no assurance that estimated returns or projections can be realized, that forward-looking statements will materialize or that actual returns or results will not be materially lower than those presented.

By accepting this document, you consent to communicate with us in English, unless you inform us otherwise.

All information is sourced from Invesco, unless otherwise stated.

All data as of July 25, 2024, unless otherwise stated. All data is USD, unless otherwise stated. Further information on our products is available using the contact details shown.

Restrictions on distribution

Australia

This document has been prepared only for those persons to whom Invesco has provided it. It should not be relied upon by anyone else. Information contained in this document may not have been prepared or tailored for an Australian audience and does not constitute an offer of a financial product in Australia. You may only reproduce, circulate and use this document (or any part of it) with the consent of Invesco.

The information in this document has been prepared without taking into account any investor's investment objectives, financial situation or particular needs. Before acting on the information the investor should consider its appropriateness having regard to their investment objectives, financial situation and needs.

You should note that this information:

- · may contain references to dollar amounts which are not Australian dollars;
- may contain financial information which is not prepared in accordance with Australian law or practices;
- · may not address risks associated with investment in foreign currency denominated investments; and
- · does not address Australian tax issues.

Issued in **Australia** by Invesco Australia Limited (ABN 48 001 693 232), Level 26, 333 Collins Street, Melbourne, Victoria, 3000, Australia which holds an Australian Financial Services License number 239916.

Canada

In Canada this document is restricted to Institutional Investors and Advisors, is for educational purposes only, does not constitute investment, tax or legal advice and should not be relied on as such. This is not to be construed as an offer to buy or sell any financial instruments and should not be relied upon as the sole factor in an investment making decision. As with all investments there are associated inherent risks. Please obtain and review all financial material carefully before investing. All material presented is compiled from sources believed to be reliable and current, but accuracy cannot be quaranteed.

Issued in Canada by Invesco Canada Ltd., 120 Bloor Street East, Suite 700, Toronto, Ontario, M4W 1B7.

Further information is available using the contact details shown:

- Issued in Belgium, Denmark, Finland, France, Greece, Italy, Ireland, the Netherlands, Spain, Sweden, Luxembourg, Liechtenstein, Norway and Portugal by Invesco Management S.A., President Building, 37A Avenue JF Kennedy, L-1855 Luxembourg, regulated by the Commission de Surveillance du Secteur Financier, Luxembourg.
- Issued in Dubai by Invesco Asset Management Limited. Index Tower Level 6 -Unit 616, P.O. Box 506599, Al Mustagbal Street, DIFC, Dubai, United Arab Emirates. Regulated by the Dubai Financial Services Authority.
- Issued in **Austria** and **Germany** by Invesco Asset Management Deutschland GmbH, An der Welle 5, 60322 Frankfurt am Main, Germany.
- Issued in Switzerland by Invesco Asset Management (Schweiz) AG, Talacker 34, 8001 Zurich, Switzerland.
- Issued in the Isle of Man, Jersey, Guernsey, Israel and the United Kingdom by Invesco Asset Management Limited
 which is authorised and regulated by the Financial Conduct Authority. Invesco Asset Management Ltd, Perpetual
 Park, Perpetual Park Drive, Henley-on-Thames, RG9 1HH, UK.

Israel

This document may not be reproduced or used for any other purpose, nor be furnished to any other person other than those to whom copies have been sent. Nothing in this document should be considered investment advice or investment marketing as defined in the Regulation of Investment Advice, Investment Marketing and Portfolio Management Law, 1995 ("the Investment Advice Law"). Investors are encouraged to seek competent investment advice from a locally licensed investment advisor prior to making any investment. Neither Invesco Ltd. Nor its subsidiaries are licensed under the Investment Advice Law, nor does it carry the insurance as required of a licensee thereunder.

Hong Kong

Issued in **Hong Kong** by Invesco Hong Kong Limited 景順投資管理有限公司, 45/F, Jardine House, 1 Connaught Place, Central, Hong Kong.

Japan

Issued in **Japan** by Invesco Asset Management (Japan) Limited, Roppongi Hills Mori Tower 14F, 6-10-1 Roppongi, Minato-ku, Tokyo 106-6114; Registration Number: The Director-General of Kanto Local Finance Bureau (Kin-sho) 306; Member of the Investment Trusts Association, Japan and the Japan Investment Advisers Association.

New Zealand

This document is issued only to wholesale investors (as defined in the Financial Markets Conduct Act) in New Zealand to whom disclosure is not required under Part 3 of the Financial Markets Conduct Act. This document has been prepared only for those persons to whom it has been provided by Invesco. It should not be relied upon by anyone else and must not be distributed to members of the public in New Zealand. Information contained in this document may not have been prepared or tailored for a New Zealand audience. You may only reproduce, circulate and use this document (or any part of it) with the consent of Invesco.

This document does not constitute and should not be construed as an offer of, invitation or proposal to make an offer for, recommendation to apply for, an opinion or guidance on Interests to members of the public in New Zealand. Any requests for information from persons who are members of the public in New Zealand will not be accepted.

Issued in **New Zealand** by Invesco Australia Limited (ABN 48 001 693 232), Level 26, 333 Collins Street, Melbourne, Victoria, 3000, Australia, which holds an Australian Financial Services Licence number 239916.

Issued in **Singapore** by Invesco Asset Management Singapore Ltd, 9 Raffles Place, #18-01 Republic Plaza, Singapore 048619.

Issued in **Taiwan** by Invesco Taiwan Limited, 22F, No.1, Songzhi Road, Taipei 11047, Taiwan (0800-045-066). Invesco Taiwan Limited is operated and managed independently.

Issued in the United States by Invesco Advisers, Inc., 1331 Spring Street, N.W., Suite 2500, Atlanta, Georgia, 30309.