

### July 2024



Yifei Ding, Senior Portfolio Manager Invesco Fixed Income

Standard & Poor's defines supranational institutions (or "supras") as institutions that are owned or established by the governments of two or more countries. They are usually formed by international treaties to achieve specific policy objectives and are not subject to commercial law. Most supras are multilateral lending institutions (MLIs), created to provide loans to countries or guarantee their obligations to facilitate economic development, regional integration, or cross-border trade.

INR-denominated supranational bonds?

Supranational issuers with Asian or global mandates typically have large loan exposures to India given the country's economic size and development status (Figure 1).

Figure 1 - Supranational issuers and their exposure to India

What's driving demand for

	India exposure	Largest country exposure ex-India	Region of focus
Asian Development Bank (ADB)	16%	14%	- Asia
Asian Infrastructure Investment Bank (AIIB)	25%	12%	
International Bank for Reconstruction and Development (IBRD)	8%	8%	
International Development Association (IDA)	10%	11%	Global
International Finance Corporation (IFC)	14%	9%	
International Fund for Agricultural Development (IFAD)	6%	7%	
New Development Bank (NDB)	27%	29%	

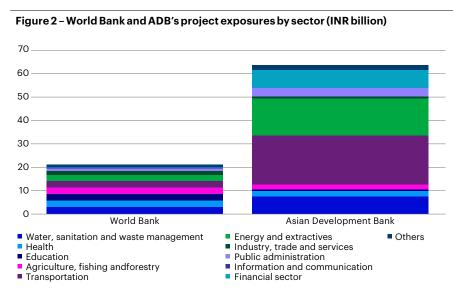
Source: S&P, Invesco. Data as of either June or December 2022 depending on the different institutions.

While supras typically target different sectors or focus areas for each country they provide loans to, the majority finance projects to foster the medium to long term economic growth of the country and increase its GDP per capita. We use the World Bank's lending arm, the International Bank for Reconstruction and Development (IBRD) and the Asian Development Bank (ADB) as examples to illustrate the loan exposures these supras have in India by sector (Figure 2). We find that these institutions are focusing on ESG-related projects on top of projects targeting economic growth and poverty reduction. In India's case, both the World Bank and Asian Development Bank have significant loan exposures to climate-based sectors such as water and forestry, as well as social sectors such as health and education.

This document is for Professional Clients only in Dubai, Jersey, Guernsey, the Isle of Man, Continental Europe (as defined in the important information at the end) and the UK; for Institutional Investors only in the United States; for Professional/Qualified/Sophisticated Investors in Bahrain, Kuwait, Oman, Qatar, Saudi Arabia and the United Arab Emirates; for Sophisticated or Professional Investors in Australia; in New Zealand for wholesale investors (as defined in the Financial Markets Conduct Act); for Professional Investors in Hong Kong; for Qualified Institutional Investors in Japan; in Taiwan for Qualified Institutions/Sophisticated Investors; in Singapore for Institutional/Accredited Investors; for Qualified Institutional Investors and/or certain specific institutional investors in Thailand; for certain specific sovereign wealth funds and/or Qualified Domestic Institutional Investors approved by local regulators only in the People's Republic of China; for certain specific institutional investors in Malaysia upon request; for certain specific institutional investors in Brunei; for Qualified Professional Investors in Korea; for certain specific institutional investors in Brunei; for Qualified Professional Investors in Korea; for certain specific institutional investors in Brunei; for Qualified Professional Investors in Korea; for certain specific institutional investors in Brunei; for Qualified Professional Investors in Korea; for certain specific institutional investors in Brunei; for Qualified Professional Investors in Korea; for certain specific institutional investors in Brunei; for Qualified Professional Investors in Korea; for certain specific institutional investors in Brunei; for Qualified Professional Investors in Korea; for certain specific institutional investors in Brunei; for Qualified Professional Investors in Korea; for certain specific institutional investors in Brunei; for Qualified Professional Investors in Korea; for certain specific institutional investors in Brunei; for Qualified Professional $Indonesia; for qualified \ buyers in Philippines for informational purposes only; in \textbf{Canada}, this document is restricted to i) accredited investors and ii) permitted clients as a constant of the purpose of the p$ defined under National Instrument 45-106 and 31-103 respectively. It is not intended for and should not be distributed to or relied upon by the public or retail investors. Please do not redistribute this document.



July 2024



Source: World Bank, Asian Development Bank, Invesco. Data as of June 2024 for World Bank (specifically the lending arm, IBRD) and April 2024 for Asian Development Bank.

Given their significant exposure to India over the past decade and a half, it is natural that these supras have been raising more and more funding denominated in Indian rupees (INR). In the past couple of years, we have noticed a pickup in the issuance of INR bonds by supras. The total supra-issued INR bonds outstanding has more than doubled from the recent trough in 2022 (Figure 3).

700

600

500

200

100

2010 2011 2012 2013 2014 2015 2016 2017 2018 2019 2020 2021 2022 2023 2024

Figure 3 – Total INR bonds outstanding issued by supranationals (2010 – 2024 YTD)

Source: Bloomberg, Invesco. Data as of 18 Jun 2024.

We expect to continue to see supra issuers borrowing in INR to fund their projects in India. However, given the liberalization of India's domestic bond market, it remains to be seen whether this issuance will shift from offshore to onshore.



July 2024

### How can investors allocate between onshore and offshore INR bonds?

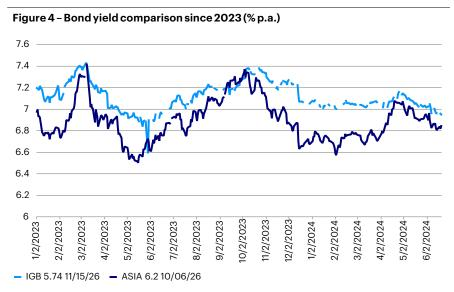
At present Indian government bonds (IGBs) are subject to withholding taxes while this is not the case for supra-issued INR bonds. Several supranational issuers including the IBRD, ADB and Asian Infrastructure Investment Bank (AIIB) enjoy the highest credit rating (AAA). Thus, it is safe for investors to assume they are taking on minimal credit risk when investing into these bonds. At the same time, looking at the onshore market, IGBs are seen as risk-free as these securities are backed by the Indian government.

For offshore investors deciding between the two, supra-issued INR bonds could be attractive if the yield offered is comparable to IGBs with the same maturity. IGBs are highly liquid which can help investors minimize transaction costs. While supra-issued INR bonds although still quite liquid with bid-offer spreads of around 3 to 5 basis points, are certainly not as liquid as IGBs where bid-offer spreads can be as low as 1 basis point or less.

Currently, the volume of supra-issued INR bonds outstanding is quite low and amounts to around 0.6% of Indian government bonds outstanding. Given the large size of the domestic IGB market, offshore market events typically have a limited impact on these securities. IGB prices are more affected by domestic macro factors such as growth, inflation, fiscal and monetary policies as well as external factors such as commodity prices. Liquidity conditions also play a role. Given that the INR is not yet a freely convertible currency, offshore liquidity conditions can often be quite different to those onshore. As all supraissued INR bonds are offshore securities, their prices are subject to offshore liquidity conditions as well as being impacted by onshore IGB yields.

### Investment implications of recent market conditions on the demand for INR-denominated supranational bonds

For the past year or so, we've seen supra INR bonds trading inside IGBs in terms of yield (Figure 4). This is logical given that investors face a lower tax burden when buying supraissued INR bonds relative to IGBs. Nevertheless, current spreads between supra INR bonds and IGBs are at tighter levels. In the chart below we find that the supra-issued INR bond yield briefly surpassed the IGB yield in September 2023. This was largely due to extremely tight offshore liquidity conditions as US inflationary pressure was building up and the market was adjusting its expectations of Fed rate cuts.



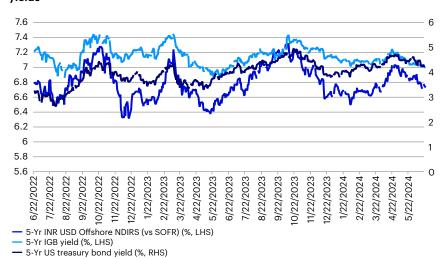
Source: Bloomberg, Invesco. Data as of 20 June 2024. Note: We use ASIA, the ADB-issued INR bond with a 6.2% coupon rate and maturity date of 10/06/26 as the example for a supra-issued INR bond. We use the 5.74% coupon IGB with a maturity date of 11/15/26 as the example for an IGB.



July 2024

INR-USD cross currency swaps have historically been a strong indicator of offshore INR liquidity conditions. Figure 5 illustrates how over the past two years, INR-USD cross currency swaps have been positively correlated with both onshore conditions (indicated by IGB yields) and overall global conditions (indicated by the US treasury bond yields).

Figure 5 – INR-USD cross currency swap relative to IGB yields and US treasury bond yields



Source: Bloomberg, Invesco. Data as of 20 Jun 2024. Note: NDIRS refers to Non-Deliverable Interest Rate Swap. SOFR refers to the Secured Overnight Financing Rate.

Given the aforementioned factors, we believe current market conditions provide a good entry point for INR bonds issued by high credit quality supras in the offshore market. First, many supra-issued INR bonds are now offering similar if not higher yields compared to the IGBs with the same maturity profiles. Second, offshore liquidity conditions are improving, and the market has started to price in more Fed rate cuts in 2024 and 2025 as inflationary pressures reduce in the US. However, it is worth pointing out that investors considering these bonds will look to hold their positions for the medium-to-long term as frequently trading them will incur higher transaction costs.



July 2024

### Investment risks

The value of investments and any income will fluctuate (this may partly be the result of exchange rate fluctuations) and investors may not get back the full amount invested.

When investing in less developed countries, you should be prepared to accept significantly large fluctuations in value

Investment in certain securities listed in China can involve significant regulatory constraints that may affect liquidity and/or investment performance.

### Important information

This document is for Professional Clients only in Dubai, Jersey, Guernsey, the Isle of Man, Continental Europe (as defined below) and the UK; for Institutional Investors only in the United States; for Professional/Qualified/Sophisticated Investors in Bahrain, Kuwait, Oman, Qatar, Saudi Arabia and the United Arab Emirates; for Sophisticated or Professional Investors in Australia; in New Zealand for wholesale investors (as defined in the Financial Markets Conduct Act); for Professional Investors in Hong Kong; for Qualified Institutional Investors in Japan; in Taiwan for Qualified Institutions/ Sophisticated Investors; in Singapore for Institutional/Accredited Investors; for Qualified Institutional Investors and/or certain specific institutional investors in Thailand; for certain specific sovereign wealth funds and/or Qualified Domestic Institutional Investors approved by local regulators only in the People's Republic of China; for certain specific institutional investors in Malaysia upon request; for certain specific institutional investors in Brunei; for Qualified Professional Investors in Korea; for certain specific institutional investors in Indonesia; for qualified buyers in Philippines for informational purposes only; in Canada, this document is restricted to i) accredited investors and ii) permitted clients as defined under National Instrument 45-106 and 31-103 respectively. It is not intended for and should not be distributed to or relied upon by the public or retail investors. Please do not redistribute this

Forward-looking statements are not a guarantee of future results. They involve risks, uncertainties, and assumptions. There can be no assurance that actual results will not differ materially from expectations.

This is marketing material and not financial advice. It is not intended as a recommendation to buy or sell any particular asset class, security, or strategy. Regulatory requirements that require impartiality of investment/investment strategy recommendations are therefore not applicable nor are any prohibitions to trade before publication.

By accepting this document, you consent to communicate with us in English, unless you inform us otherwise. Data as at May, 2024, unless otherwise stated.

For the distribution of this document, Continental Europe is defined as Austria, Belgium, Denmark, Finland, France, Germany, Greece, Italy, Ireland, Luxembourg, Netherlands, Norway, Portugal, Spain, Sweden, and Switzerland.

All articles in this publication are written, unless otherwise stated, by Invesco professionals. Views and opinions are based on current market conditions and are subject to change. This publication does not form part of any prospectus. This publication contains general information only and does not take into account individual objectives, taxation position or financial needs. Nor does this constitute a recommendation of the suitability of any investment strategy for a particular investor.

This publication is not an invitation to subscribe for shares in a fund nor is it to be construed as an offer to buy or sell any financial instruments. As with all investments, there are associated inherent risks. This publication is by way of information only. This document has been prepared only for those persons to whom Invesco has provided it. It should not be relied upon by anyone else and you may only reproduce, circulate and use this document (or any part of it) with the consent of Invesco. Asset management services are provided by Invesco in accordance with appropriate local legislation and regulations.

This publication is issued:

- in Hong Kong by Invesco Hong Kong Limited景順投資管理有限公司, 45/F, Jardine House, 1Connaught Place, Central, Hong Kong. This document has not been reviewed by the Securities and Futures Commission.
- in Singapore by Invesco Asset Management Singapore Ltd, 9 Raffles Place, #18-01 Republic Plaza, Singapore 048619.



July 2024

- in Taiwan by Invesco Taiwan Limited, 22F, No.1, Songzhi Road, Taipei 11047, Taiwan (0800-045-066).
   Invesco Taiwan Limited is operated and managed independently.
- in Japan by Invesco Asset Management (Japan) Limited, Roppongi Hills Mori Tower 14F, 6-10-1 Roppongi, Minato-ku, Tokyo 106-6114; Registration Number: The Director-General of Kanto Local Finance Bureau (Kin-sho) 306; Member of the Investment Trusts Association, Japan and the Japan Investment Advisers Association.
- in Australia by Invesco Australia Limited (ABN 48 001693 232), Level 26, 333 Collins Street, Melbourne,
   Victoria, 3000, Australia which holds an Australian Financial Services Licence number 239916.

This document has been prepared only for those persons to whom Invesco has provided it. It should not be relied upon by anyone else. Information contained in this document may not have been prepared or tailored for an Australian audience and does not constitute an offer of a financial product in Australia. You may only reproduce, circulate and use this document (or any part of it) with the consent of Invesco.

The information in this document has been prepared without taking into account any investor's investment objectives, financial situation or particular needs. Before acting on the information the investor should consider its appropriateness having regard to their investment objectives, financial situation and needs.

You should note that this information:

- may contain references to dollar amounts which are not Australian dollars;
- may contain financial information which is not prepared in accordance with Australian law or practices;
- may not address risks associated with investment in foreign currency denominated investments; and
- does not address Australian tax issues.
- in New Zealand by Invesco Australia Limited (ABN 48 001693232), Level 26, 333 Collins Street, Melbourne, Victoria, 3000, Australia which holds an Australian Financial Services Licence number 239916.

This document is issued only to wholesale investors (as defined in the Financial Markets Conduct Act) in New Zealand to whom disclosure is not required under Part 3 of the Financial Markets Conduct Act. This document has been prepared only for those persons to whom it has been provided by Invesco.

It should not be relied upon by anyone else and must not be distributed to members of the public in New Zealand. Information contained in this document may not have been prepared or tailored for a New Zealand audience. You may only reproduce, circulate and use this document (or any part of it) with the consent of Invesco. This document does not constitute and should not be construed as an offer of, invitation or proposal to make an offer for, recommendation to apply for, an opinion or guidance on Interests to members of the public in New Zealand. Applications or any requests for information from persons who are members of the public in New Zealand will not be accepted.

- in the United States by Invesco Advisers, Inc., 1331 Spring Street NW, Suite 2500, Atlanta, GA 30309, USA.
- in Canada by Invesco Canada Ltd. 120 Bloor Street East, Suite 700, Toronto, Ontario M4W 1B7.
- in Austria and Germany by Invesco Asset Management Deutschland GmbH, An der Welle 5, 60322
   Frankfurt am Main, Germany.
- in Belgium, Denmark, Finland, France, Greece, Italy, Ireland, Luxembourg, Netherlands, Norway, Portugal, Spain and Sweden by Invesco Management S.A., President Building, 37A Avenue JF Kennedy, L-1855 Luxembourg, regulated by the Commission de Surveillance du Secteur Financier, Luxembourg.
- in Dubai, Bahrain, Kuwait, Oman, Qatar, Saudi Arabia and the United Arab Emirates by Invesco Asset Management Limited, Index Tower Level 6 - Unit 616, P.O. Box 506599, Al Mustaqbal Street, DIFC, Dubai, United Arab Emirates. Regulated by the Dubai Financial Services Authority.
- in the Isle of Man, Jersey, Guernsey and the UK by Invesco Asset Management Limited, Perpetual Park, Perpetual Park Drive, Henley-on-Thames, Oxfordshire, RG91HH, United Kingdom. Authorised and regulated by the Financial Conduct Authority.
- in Switzerland by Invesco Asset Management (Schweiz) AG, Talacker 34, 8001 Zurich, Switzerland.