UNITED STATES SECURITIES AND EXCHANGE COMMISSION

Washington, D.C. 20549

FORM 10-Q

	TORM	10-Q
(Mark One)		
■ QUARTERLY REPO EXCHANGE ACT (TION 13 OR 15(d) OF THE SECURITIES
	For the quarterly period er or	nded September 30, 2022
☐ TRANSITION REPO EXCHANGE ACT (TION 13 OR 15(d) OF THE SECURITIES
	For the transition period	from to
	Commission File Nu	ımber: 001-32726
INVESCO	DB COMMODITY (Exact name of registrant a	INDEX TRACKING FUND as specified in its charter)
(State or Other	aware or Jurisdiction of or Organization)	32-6042243 (I.R.S. Employer Identification No.)
3500 Lacey I Downers G	ll Management LLC Road, Suite 700 rove, Illinois pal Executive Offices) Registrant's telephone number, inc	60515 (Zip Code) luding area code: (800) 983-0903
Securities registered pursuant to	Section 12(b) of the Act:	
Title of each class	Trading Symbol	(s) Name of each exchange on which registered
Common Units of Beneficial Interest	DBC	NYSE Area, Inc.
Securities Exchange Act of 1934 such reports), and (2) has been such Indicate by check mark wh	during the preceding 12 months (or ubject to such filing requirements for mether the registrant has submitted el	reports required to be filed by Section 13 or 15(d) of the for such shorter period that the registrant was required to file the past 90 days. Yes No Coetronically every Interactive Data File required to be submitted uring the preceding 12 months (or for such shorter period that the
registrant was required to submit	such files). Yes 🗵 No 🗆	
reporting company, or an emergi		rated filer, an accelerated filer, a non-accelerated filer, a smaller ions of "large accelerated filer," "accelerated filer," "smaller to f the Exchange Act.
Large Accelerated Filer $\ \ \ \ \ \ \ \ \ \ \ \ \ $		Accelerated Filer □
Non-Accelerated Filer \Box		Smaller reporting company \Box
If an amount a growth can	among indicate by about moule if the	Emerging growth company
		registrant has elected not to use the extended transition period for ovided pursuant to Section 13(a) of the Exchange Act. \Box
Indicate by check mark what Act). Yes \square No \boxtimes	nether the registrant is a shell compa	ny (as defined in Rule 12b-2 of the Exchange

Indicate the number of outstanding Shares as of September 30, 2022: 126,400,000

INVESCO DB COMMODITY INDEX TRACKING FUND QUARTER ENDED SEPTEMBER 30, 2022 TABLE OF CONTENTS

		Page
PART I.	FINANCIAL INFORMATION	1
ITEM 1.	Financial Statements	1
	Notes to Unaudited Financial Statements	10
ITEM 2.	Management's Discussion and Analysis of Financial Condition and Results of Operations	19
ITEM 3.	Quantitative and Qualitative Disclosures About Market Risk	29
ITEM 4.	Controls and Procedures	32
PART II.	OTHER INFORMATION	33
Item 1.	Legal Proceedings	33
Item 1A.	Risk Factors	33
Item 2.	Unregistered Sales of Equity Securities and Use of Proceeds	33
Item 3.	Defaults Upon Senior Securities	33
Item 4.	Mine Safety Disclosures	33
Item 5.	Other Information	33
Item 6.	Exhibits	34
SIGNATURES		35

PART I. FINANCIAL INFORMATION

ITEM 1. FINANCIAL STATEMENTS.

Invesco DB Commodity Index Tracking Fund

Statements of Financial Condition September 30, 2022 and December 31, 2021 (Unaudited)

	September 30, 2022	December 31, 2021
Assets		
United States Treasury Obligations, at value (cost \$1,576,596,129 and \$622,009,958, respectively)	\$ 1,574,205,660	\$ 622,017,111
Affiliated investments, at value (cost \$1,591,499,681 and \$2,003,793,764, respectively)	1,591,457,534	2,004,216,762
Other investments:		
LME Commodity Futures Contracts receivable	_	9,047,339
Unrealized appreciation on LME Commodity Futures Contracts	_	29,778,683
Receivable for:		
Dividends from affiliates	3,258,843	37,411
Total assets	\$ 3,168,922,037	\$ 2,665,097,306
Liabilities		
Other investments:		
Variation margin payable- Commodity Futures Contracts	\$ 31,775,085	\$ 33,686,495
LME Commodity Futures Contracts payable	32,497,706	_
Unrealized depreciation on LME Commodity Futures Contracts	77,700,692	_
Payable for:		
Management fees	2,214,475	1,862,185
Brokerage commissions and fees	1,391	3,511
Total liabilities	144,189,349	35,552,191
Commitments and Contingencies (Note 10)		
Equity		
Shareholder's equity—General Shares	957	829
Shareholders' equity—Shares	3,024,731,731	2,629,544,286
Total shareholders' equity	3,024,732,688	 2,629,545,115
Total liabilities and equity	\$ 3,168,922,037	\$ 2,665,097,306
General Shares outstanding	40	40
Shares outstanding	126,400,000	126,900,000
Net asset value per share	\$ 23.93	\$ 20.72
Market value per share	\$ 23.91	\$ 20.78

Schedule of Investments September 30, 2022 (Unaudited)

	Percentage of Shareholders'		
Description	Equity	Value	Principal Value
United States Treasury Obligations ^(a)			
U.S. Treasury Bills, 2.470% due October 20, 2022 ^(b)	9.90%	\$ 299,646,186	\$ 300,000,000
U.S. Treasury Bills, 2.520% due October 27, 2022 ^(b)	6.60	199,658,000	200,000,000
U.S. Treasury Bills, 2.610% due November 17, 2022 ^(b)	4.28	129,542,075	130,000,000
U.S. Treasury Bills, 2.880% due December 1, 2022(b)	24.68	746,450,783	750,000,000
U.S. Treasury Bills, 2.965% due December 8, 2022 ^(b)	6.58	198,908,616	200,000,000
Total United States Treasury Obligations (cost \$1,576,596,129)	52.04%	\$1,574,205,660	
Affiliated Investments			Shares
Exchange-Traded Fund			
Invesco Treasury Collateral ETF (cost \$213,531,489) (c)	7.06%	\$ 213,489,342	2,025,900
Money Market Mutual Fund			
Invesco Government & Agency Portfolio, Institutional			
Class, 2.88% (cost \$1,377,968,192) (c)(d)	45.56	1,377,968,192	1,377,968,192
Total Affiliated Investments (cost \$1,591,499,681)	52.62%	\$1,591,457,534	
Total Investments in Securities (cost \$3,168,095,810)	104.66%	\$3,165,663,194	

Security may be traded on a discount basis. The interest rate shown represents the discount rate at the most recent auction date of the security prior to period end.

⁽d) The rate shown is the 7-day SEC standardized yield as of September 30, 2022.

							Unrealized	
Open Commodity Futures Contracts	Number of Contracts	Expiration Date	Notional Value		Value ^(e)	C	Appreciation (Depreciation)(e)	
Long Futures Contracts						_	<u>, </u>	
CBOT Corn	5,664	September - 2023	\$ 178,203,600	\$	11,289,174	\$	11,289,174	
CBOT Soybean	2,511	November - 2022	171,344,363		2,317,923		2,317,923	
CBOT Wheat	3,827	July - 2023	174,559,038		(31,581,570)		(31,581,570)	
COMEX Gold	1,150	December - 2022	192,280,000		(13,862,118)		(13,862,118)	
COMEX Silver	426	January - 2023	40,653,180		(2,518,192)		(2,518,192)	
ICE-UK Brent Crude	4,541	December - 2022	372,316,590		(27,395,578)		(27,395,578)	
LME Aluminum	1,730	May - 2023	95,247,313		(44,223,279)		(44,223,279)	
LME Copper	467	May - 2023	87,544,987		(29,670,264)		(29,670,264)	
LME Zinc	1,487	August - 2023	104,387,400		(3,807,149)		(3,807,149)	
NYB-ICE Sugar	7,467	June - 2023	138,324,682		(4,883,054)		(4,883,054)	
NYMEX Natural Gas	5,323	April - 2023	254,652,320		13,862,484		13,862,484	
NYMEX NY Harbor ULSD	4,247	March - 2023	511,398,258		(53,676,759)		(53,676,759)	
NYMEX RBOB Gasoline	3,826	November - 2022	366,200,999		(12,682,284)		(12,682,284)	
NYMEX WTI Crude	4,331	December - 2022	336,735,250		(6,132,375)		(6,132,375)	
Total Commodity Futures Contracts	1			\$	(202,963,041)	\$_	(202,963,041)	

⁽e) Unrealized Appreciation (Depreciation) and Value are presented above, net by contract.

⁽b) United States Treasury Obligations of \$737,206,000 are on deposit with the Commodity Broker and held as maintenance margin for open futures contracts.

⁽c) Affiliated issuer. The issuer and/or the Fund is a wholly-owned subsidiary of Invesco Ltd., or is affiliated by having an investment adviser that is under common control of Invesco Ltd. See Note 8.

Schedule of Investments December 31, 2021 (Unaudited)

	Percentage of Shareholders'				
Description	Equity	Value	Principal Value		
United States Treasury Obligations (a)					
U.S. Treasury Bills, 0.040% due January 6, 2022	3.80%	\$ 100,000,008	\$ 100,000,000		
U.S. Treasury Bills, 0.055% due January 20, 2022	4.56	119,999,575	120,000,000		
U.S. Treasury Bills, 0.055% due January 27, 2022 ^(b)	7.62	199,997,000	200,000,000		
U.S. Treasury Bills, 0.050% due February 3, 2022 ^(b)	3.88	102,027,403	102,029,600		
U.S. Treasury Bills, 0.070% due March 10, 2022(b)	3.80	99,993,125	100,000,000		
Total United States Treasury Obligations (cost \$622,009,958)	23.66%	\$ 622,017,111			
Affiliated Investments			Shares		
Exchange-Traded Fund					
Invesco Treasury Collateral ETF (cost \$192,437,689) (c)	7.33%	\$ 192,860,687	1,825,900		
Money Market Mutual Fund					
Invesco Government & Agency Portfolio, Institutional					
Class, 0.03% (cost \$1,811,356,075) (c)(d)	68.88	1,811,356,075	1,811,356,075		
Total Affiliated Investments (cost \$2,003,793,764)	76.21%	\$2,004,216,762			
Total Investments in Securities (cost \$2,625,803,722)	99.87%	\$2,626,233,873			

⁽a) Security may be traded on a discount basis. The interest rate shown represents the discount rate at the most recent auction date of the security prior to period end.

⁽d) The rate shown is the 7-day SEC standardized yield as of December 31, 2021.

On an Common differ Fortunas Compton da	Number of	Emination Date	N-421 V-1		Value ^(e)		Unrealized Appreciation
Open Commodity Futures Contracts Long Futures Contracts	Contracts	Expiration Date	Notional Value	_	vaiue	(1	Depreciation) ^(e)
	7.7. 10	G	h 1#51050#0	Φ.	0.000.1.60	Φ.	0.200.4.60
CBOT Corn	5,548	September - 2022	\$ 156,106,850	\$	8,380,168	\$	8,380,168
CBOT Soybean	2,521	November - 2022	159,988,963		4,566,096		4,566,096
CBOT Wheat	3,904	July - 2022	149,230,400		7,245,582		7,245,582
COMEX Gold	1,178	February - 2022	215,409,080		851,754		851,754
COMEX Silver	438	March - 2022	51,140,880		2,065,818		2,065,818
ICE-UK Brent Crude	4,137	May - 2022	313,750,080		18,767,083		18,767,083
LME Aluminum	1,721	May - 2022	120,706,638		13,115,663		13,115,663
LME Copper	469	May - 2022	113,738,363		3,945,584		3,945,584
LME Zinc	1,401	August - 2022	120,661,125		12,717,436		12,717,436
NYB-ICE Sugar	7,109	September - 2022	146,183,789		(3,137,505)		(3,137,505)
NYMEX Natural Gas	3,717	April - 2022	131,024,250		23,376,223		23,376,223
NYMEX NY Harbor ULSD	3,406	May - 2022	322,954,194		28,434,416		28,434,416
NYMEX RBOB Gasoline	3,504	January - 2022	327,389,932		28,265,514		28,265,514
NYMEX WTI Crude	4,351	December - 2022	301,437,280		14,774,942		14,774,942
Total Commodity Futures Contracts				\$	163,368,774	\$	163,368,774

⁽e) Unrealized Appreciation (Depreciation) and Value are presented above, net by contract.

⁽b) United States Treasury Obligations of \$299,970,000 are on deposit with the Commodity Broker and held as maintenance margin for open futures contracts.

⁽c) Affiliated issuer. The issuer and/or the Fund is a wholly-owned subsidiary of Invesco Ltd., or is affiliated by having an investment adviser that is under common control of Invesco Ltd. See Note 8.

Statements of Income and Expenses For the Three and Nine Months Ended September 30, 2022 and 2021 (Unaudited)

		Three Mon	nded	Nine Months Ended				
	September 30,					Septem	ber	
		2022		2021	2	022	_	2021
Income								
Interest Income	\$	6,404,073	\$	117,876		,747,849	\$	354,127
Dividends from Affiliates		10,146,290		79,176	15,	756,564		250,169
Total Income		16,550,363		197,052	25,	,504,413		604,296
Expenses								
Management Fees		7,679,105		5,249,498	24,	,636,941		13,707,909
Brokerage Commissions and Fees		233,974		96,418		601,171		308,375
Interest Expense		123,921		10,575		169,910		21,550
Total Expenses		8,037,000	:	5,356,491	25,	408,022		14,037,834
Less: Waivers		(485,946)		(37,645)	(1,	,278,215)		(300,042)
Net Expenses		7,551,054	:	5,318,846	24,	,129,807		13,737,792
Net Investment Income (Loss)		8,999,309	(:	5,121,794)	1,	,374,606		(13,133,496)
Net Realized and Net Change in Unrealized Gain (Loss) on								
United States Treasury Obligations, Affiliated Investments								
and Commodity Futures Contracts								
Net Realized Gain (Loss) on								
United States Treasury Obligations		(2)		_		(3)		(2)
Commodity Futures Contracts	(184,796,978)	_122	2,752,700	817,	,002,774		100,584,654
Net Realized Gain (Loss)	_(184,796,980)	122	2,752,700	817,	,002,771		100,584,652
Net Change in Unrealized Gain (Loss) on								
United States Treasury Obligations		1,261,907		22,522	(2,	,397,622)		(20,749)
Affiliated Investments		(419,498)		(19,280)	((465,145)		(19,280)
Commodity Futures Contracts	_('.	213,060,889)	(2,944,603)	(366,	,331,815)		227,945,528
Net Change in Unrealized Gain (Loss)	(212,218,480)	(2,941,361)	(369,	,194,582)	2	227,905,499
Net Realized and Net Change in Unrealized Gain (Loss) on United States Treasury Obligations, Affiliated Investments								
and Commodity Futures Contracts	(397,015,460)	119	9,811,339	447.	808,189	(528,490,151
Net Income (Loss)	_	388,016,151)				182,795	_	615,356,655

Statement of Changes in Shareholders' Equity For the Three Months Ended September 30, 2022 (Unaudited)

	General Shares			S	hares	Total
	~-		Total	~-	Shareholders'	
	Shares		Equity	Shares	Equity	Equity
Balance at June 30, 2022	40	\$	1,065	157,500,000	\$ 4,191,252,948	\$ 4,191,254,013
Purchases of Shares				15,300,000	392,966,934	392,966,934
Redemption of Shares				(46,400,000)	(1,171,472,108)	(1,171,472,108)
Net Increase (Decrease) due to Share Transactions				(31,100,000)	(778,505,174)	(778,505,174)
Net Income (Loss)						
Net Investment Income (Loss)			2		8,999,307	8,999,309
Net Realized Gain (Loss) on United States Treasury						
Obligations, Affiliated Investments and Commodity						
Futures Contracts			(49)		(184,796,931)	(184,796,980)
Net Change in Unrealized Gain (Loss) on United States						
Treasury Obligations, Affiliated Investments and						
Commodity Futures Contracts			(61)		(212,218,419)	(212,218,480)
Net Income (Loss)			(108)		(388,016,043)	(388,016,151)
Net Change in Shareholders' Equity			(108)	(31,100,000)	(1,166,521,217)	(1,166,521,325)
Balance at September 30, 2022	40	\$	957	126,400,000	\$ 3,024,731,731	\$ 3,024,732,688

Statement of Changes in Shareholders' Equity For the Three Months Ended September 30, 2021 (Unaudited)

	Genera	ıl Sh	nares	Sl	Total	
	CO.		Total	a.	Total	Shareholders'
	Shares		Equity	Shares	Equity	Equity
Balance at June 30, 2021	40	\$	769	131,200,000	\$2,523,497,476	\$2,523,498,245
Purchases of Shares				7,800,000	148,256,354	148,256,354
Redemption of Shares				(16,300,000)	(311,501,777)	(311,501,777)
Net Increase (Decrease) due to Share Transactions				(8,500,000)	(163,245,423)	(163,245,423)
Net Income (Loss)						
Net Investment Income (Loss)			(2)		(5,121,792)	(5,121,794)
Net Realized Gain (Loss) on United States Treasury						
Obligations, Affiliated Investments and Commodity						
Futures Contracts			42		122,752,658	122,752,700
Net Change in Unrealized Gain (Loss) on United States						
Treasury Obligations, Affiliated Investments and						
Commodity Futures Contracts			(2)		(2,941,359)	(2,941,361)
Net Income (Loss)			38		114,689,507	114,689,545
Net Change in Shareholders' Equity			38	(8,500,000)	(48,555,916)	(48,555,878)
Balance at September 30, 2021	40	\$	807	122,700,000	\$2,474,941,560	\$2,474,942,367
		_				

Statement of Changes in Shareholders' Equity For the Nine Months Ended September 30, 2022 (Unaudited)

	General Shares			S	Total	
	Shares		Total Equity	Shares	Total Equity	Shareholders' Equity
Balance at December 31, 2021	40		829		\$ 2,629,544,286	\$ 2,629,545,115
Purchases of Shares				86,900,000	2,196,847,712	2,196,847,712
Redemption of Shares				(87,400,000)	(2,250,842,934)	(2,250,842,934)
Net Increase (Decrease) due to Share Transactions				(500,000)	(53,995,222)	(53,995,222)
Net Income (Loss)						
Net Investment Income (Loss)			_		1,374,606	1,374,606
Net Realized Gain (Loss) on United States Treasury						
Obligations, Affiliated Investments and Commodity						
Futures Contracts			233		817,002,538	817,002,771
Net Change in Unrealized Gain (Loss) on United States Treasury Obligations, Affiliated Investments and						
Commodity Futures Contracts			(105)		(369,194,477)	(369,194,582)
Net Income (Loss)			128		449,182,667	449,182,795
Net Change in Shareholders' Equity	_		128	(500,000)	395,187,445	395,187,573
Balance at September 30, 2022	40	\$	957	126,400,000	\$ 3,024,731,731	\$ 3,024,732,688

Statement of Changes in Shareholders' Equity For the Nine Months Ended September 30, 2021 (Unaudited)

	Genera	al S	hares	SI	Total	
			Total		Total	Shareholders'
	Shares	_	Equity	Shares	Equity	Equity
Balance at December 31, 2020	40	\$	586	91,500,000	\$1,341,324,051	\$1,341,324,637
Purchases of Shares				73,600,000	1,293,138,837	1,293,138,837
Redemption of Shares				(42,400,000)	(774,877,762)	(774,877,762)
Net Increase (Decrease) due to Share Transactions				31,200,000	518,261,075	518,261,075
Net Income (Loss)						
Net Investment Income (Loss)			(5)		(13,133,491)	(13,133,496)
Net Realized Gain (Loss) on United States Treasury						
Obligations, Affiliated Investments and Commodity						
Futures Contracts			144		400,584,508	400,584,652
Net Change in Unrealized Gain (Loss) on United States						
Treasury Obligations, Affiliated Investments and						
Commodity Futures Contracts			82		227,905,417	227,905,499
Net Income (Loss)			221		615,356,434	615,356,655
Net Change in Shareholders' Equity			221	31,200,000	1,133,617,509	1,133,617,730
Balance at September 30, 2021	40	\$	807	122,700,000	\$2,474,941,560	\$2,474,942,367
		=				

Statements of Cash Flows For the Nine Months Ended September 30, 2022 and 2021 (Unaudited)

	Nine Months Ended September 30,			
		2022		2021
Cash flows from operating activities:				
Net Income (Loss)	\$	449,182,795	\$	615,356,655
Adjustments to reconcile net income (loss) to net cash provided by (used in) operating activities:				
Cost of securities purchased		(2,246,952,119)		(1,445,740,189)
Proceeds from securities sold and matured		1,302,029,600		803,999,998
Cost of affiliated investments purchased		(6,141,277,112)		(2,905,207,909)
Proceeds from affiliated investments sold		6,553,571,195		2,397,136,105
Net accretion of discount on United States Treasury Obligations		(9,663,655)		(354,127)
Net realized (gain) loss on United States Treasury Obligations and Affiliated Investments		3		2
Net change in unrealized (gain) loss on United States Treasury Obligations, Affiliated Investments and LME Commodity Futures Contracts		110,342,142		15,919,712
Change in operating assets and liabilities:				
Dividends from affiliates		(3,221,432)		(13,531)
Variation margin - Commodity Futures Contracts		(1,911,410)		(13,347,051)
LME Commodity Futures Contracts		41,545,045		5,591,579
Management fees		352,290		858,644
Brokerage commissions and fees		(2,120)		(2,443)
Net cash provided by (used in) operating activities		53,995,222		(525,802,555)
Cash flows from financing activities:				
Proceeds from purchases of Shares		2,196,847,712		1,293,138,837
Redemption of Shares		(2,250,842,934)		(774,877,762)
Net cash provided by (used in) financing activities		(53,995,222)		518,261,075
Net change in cash		_		(7,541,480)
Cash at beginning of period		<u> </u>		7,541,480
Cash at end of period	\$	_	\$	_
Supplemental disclosure of cash flow information				
Cash paid for interest	\$	169,910	\$	21,550

Notes to Unaudited Financial Statements September 30, 2022

Note 1 - Organization

Invesco DB Commodity Index Tracking Fund (the "Fund") was formed as a Delaware statutory trust on May 23, 2005. The term of the Fund is perpetual (unless terminated earlier in certain circumstances) as provided for in the Fifth Amended and Restated Declaration of Trust and Trust Agreement of the Fund, as amended (the "Trust Agreement"). The Fund has an unlimited number of shares authorized for issuance.

Invesco Capital Management LLC ("Invesco") has served as the managing owner (the "Managing Owner"), commodity pool operator and commodity trading advisor of the Fund since February 23, 2015. The Managing Owner holds 40 general shares (the "General Shares") of the Fund. The fiscal year end of the Fund is December 31st.

The Fund seeks to track changes, whether positive or negative, in the level of the DBIQ Optimum Yield Diversified Commodity Index Excess ReturnTM (the "Index") over time, plus the excess, if any, of the sum of the Fund's interest income from its holdings of United States Treasury Obligations ("Treasury Income"), dividends from its holdings in money market mutual funds (affiliated or otherwise) ("Money Market Income") and dividends or distributions of capital gains from its holdings of T-Bill ETFs (as defined below) ("T-Bill ETF Income") over the expenses of the Fund. The Fund invests in futures contracts in an attempt to track its Index. The Index is intended to reflect the change in market value of the commodity sector. The commodities comprising the Index are Light Sweet Crude Oil, Ultra-Low Sulphur Diesel (also commonly known as Heating Oil), Aluminum, Gold, Corn, Wheat, Brent Crude Oil, Copper Grade A, Natural Gas, RBOB Gasoline (reformulated gasoline blendstock for oxygen blending, or "RBOB"), Silver, Soybeans, Sugar and Zinc (each, an "Index Commodity," and collectively, the "Index Commodities").

The Fund may invest directly in United States Treasury Obligations. The Fund may also gain exposure to United States Treasury Obligations through investments in exchange-traded funds ("ETFs") (affiliated or otherwise) that track indexes that measure the performance of United States Treasury Obligations with a maximum remaining maturity of up to 12 months ("T-Bill ETFs"). The Fund holds as collateral United States Treasury Obligations, money market mutual funds and T-Bill ETFs (affiliated or otherwise), if any, for margin and/or cash management purposes. While the Fund's performance reflects the appreciation and depreciation of those holdings, the Fund's performance, whether positive or negative, is driven primarily by its strategy of trading futures contracts with the aim of seeking to track the Index.

The Commodity Futures Trading Commission (the "CFTC") and certain futures exchanges impose position limits on futures contracts that reference Index Commodities (the "Index Contracts"). As the Fund approaches or reaches position limits with respect to an Index Commodity, the Fund may commence investing in Index Contracts that reference other Index Commodities. In those circumstances, the Fund may also trade in futures contracts based on commodities other than Index Commodities that the Managing Owner reasonably believes tend to exhibit trading prices that correlate with an Index Contract.

The Managing Owner may determine to invest in other futures contracts if at any time it is impractical or inefficient to gain full or partial exposure to an Index Commodity through the use of Index Contracts. These other futures contracts may or may not be based on an Index Commodity. When they are not, the Managing Owner may seek to select futures contracts that it reasonably believes tend to exhibit trading prices that correlate with an Index Contract.

The Fund offers common units of beneficial interest (the "Shares") only to certain eligible financial institutions (the "Authorized Participants") in one or more blocks of 100,000 Shares ("Creation Units"). The Fund commenced investment operations on January 31, 2006. The Fund commenced trading on the American Stock Exchange (which became the NYSE Alternext US LLC) on February 3, 2006 and, since November 25, 2008, has been listed on the NYSE Arca, Inc. (the "NYSE Arca").

This Quarterly Report (the "Report") covers the three and nine months ended September 30, 2022 and 2021. The accompanying unaudited financial statements were prepared in accordance with accounting principles generally accepted in the United States of America ("U.S. GAAP") for interim financial information and with the instructions for Form 10-Q and the rules and regulations of the U.S. Securities and Exchange Commission (the "SEC"). In the opinion of management, all material adjustments, consisting only of normal recurring adjustments, considered necessary for a fair statement of the interim period financial statements have been made. Interim period results are not necessarily indicative of results for a full-year period. These financial statements and the notes thereto should be read in conjunction with the Fund's financial statements included in its Annual Report on Form 10-K for the year ended December 31, 2021, as filed with the SEC on February 25, 2022.

Note 2 - Summary of Significant Accounting Policies

A. Basis of Presentation

The financial statements of the Fund have been prepared using U.S. GAAP.

The Fund has determined that it meets the definition of an investment company and has prepared the financial statements in conformity with U.S. GAAP for investment companies in conformity with accounting and reporting guidance of the Financial Accounting Standards Board Accounting Standards Codification Topic 946, *Financial Services—Investment Companies*.

B. Accounting Estimates

The preparation of financial statements in conformity with U.S. GAAP requires management to make estimates and assumptions that affect the reported amounts of assets and liabilities at the date of the financial statements and the reported amounts of revenues and expenses during the reporting period. Actual results could differ from those estimates by a significant amount. In addition, the Fund monitors for material events or transactions that may occur or become known after the period-end date and before the date the financial statements are issued.

C. Investment Valuations

Investments in open-end and closed-end registered investment companies that do not trade on an exchange are valued at the end-of-day net asset value ("NAV") per share. Investments in open-end and closed-end registered investment companies that trade on an exchange are valued at the last sales price or official closing price as of the close of the customary trading session on the exchange where the security is principally traded.

United States Treasury Obligations are fair valued using an evaluated quote provided by an independent pricing service. Evaluated quotes provided by the pricing service may be determined without exclusive reliance on quoted prices, and may reflect appropriate factors such as developments related to specific securities, yield, quality, type of issue, coupon rate, maturity, individual trading characteristics and other market data. All debt obligations involve some risk of default with respect to interest and/or principal payments.

Futures contracts are valued at the final settlement price set by an exchange on which they are principally traded.

Securities for which market quotations are not readily available or became unreliable are valued at fair value as determined in good faith following procedures approved by the Managing Owner. Issuer-specific events, market trends, bid/asked quotes of brokers and information providers and other data may be reviewed in the course of making a good faith determination of a security's fair value

Valuations change in response to many factors including the historical and prospective earnings of the issuer, the value of the issuer's assets, general market conditions which are not specifically related to the particular issuer, such as real or perceived adverse economic conditions, changes in the general outlook for revenues, changes in interest or currency rates, regional or global instability, natural or environmental disasters, widespread disease or other public health issues, war, acts of terrorism or adverse investor sentiment generally and market liquidity. Because of the inherent uncertainties of valuation, the values reflected in the financial statements may materially differ from the value received upon actual sale of those investments.

D. Investment Transactions and Investment Income

Investment transactions are accounted for on a trade date basis. Realized gains or losses from the sale or disposition of securities or derivatives are determined on a specific identification basis and recognized in the Statements of Income and Expenses in the period in which the contract is closed or the sale or disposition occurs, respectively. Interest income on United States Treasury Obligations is recognized on an accrual basis when earned. Premiums and discounts are amortized or accreted over the life of the United States Treasury Obligations. Dividend income (net of withholding tax, if any) is recorded on the ex-dividend date.

E. Profit and Loss Allocations and Distributions

Pursuant to the Trust Agreement, income and expenses are allocated *pro rata* to the Managing Owner as holder of the General Shares and to the Shareholders monthly based on their respective percentage interests as of the close of the last trading day of the preceding month. Distributions (other than redemption of units) may be made at the sole discretion of the Managing Owner on a pro rata basis in accordance with the respective capital balances of the shareholders.

No distributions were paid for the three and nine months ended September 30, 2022 and 2021.

F. Routine Operational, Administrative and Other Ordinary Expenses

The Managing Owner is responsible for all routine operational, administrative and other ordinary expenses of the Fund, including, but not limited to, computer services, the fees and expenses of the Trustee, legal and accounting fees and expenses, tax preparation expenses, filing fees and printing, mailing and duplication costs. The Fund does not reimburse the Managing Owner for the routine operational, administrative and other ordinary expenses of the Fund. Accordingly, such expenses are not reflected in the Statements of Income and Expenses of the Fund.

G. Non-Recurring Fees and Expenses

The Fund pays all non-recurring and unusual fees and expenses, if any, of itself, as determined by the Managing Owner. Non-recurring and unusual fees and expenses such as legal claims and liabilities, litigation costs, indemnification expenses or other non-routine expenses. Non-recurring and unusual fees and expenses, by their nature, are unpredictable in terms of timing and amount. For the three and nine months ended September 30, 2022 and 2021, the Fund did not incur such expenses.

H. Brokerage Commissions and Fees

The Fund incurs all brokerage commissions, including applicable exchange fees, National Futures Association ("NFA") fees, give-up fees, pit brokerage fees and other transaction related fees and expenses charged in connection with trading activities by the Commodity Broker (as defined below). These costs are recorded as Brokerage Commissions and Fees in the Statements of Income and Expenses. The Commodity Broker's brokerage commissions and trading fees are determined on a contract-by-contract basis. On average, total charges paid to the Commodity Broker, as applicable were less than \$7.00 and \$7.00 per round-turn trade during the three and nine months ended September 30, 2022, respectively. On average, total charges paid to the Commodity Broker, as applicable were less than \$7.00 and \$7.00 per round-turn trade during the three and nine months ended September 30, 2021, respectively.

I. Income Taxes

The Fund is classified as a partnership for U.S. federal income tax purposes. Accordingly, the Fund will generally not incur U.S. federal income taxes. No provision for federal, state, and local income taxes has been made in the accompanying financial statements, as investors are individually liable for income taxes, if any, on their allocable share of the Fund's income, gain, loss, deductions and other items.

The Managing Owner has reviewed all of the Fund's open tax years and major jurisdictions and concluded that there is no tax liability resulting from unrecognized tax benefits relating to uncertain tax positions taken or expected to be taken in future tax returns. The Fund is also not aware of any tax positions for which it is reasonably possible that the total amounts of unrecognized tax benefits will significantly change in the next twelve months. The major tax jurisdiction for the Fund and the earliest tax year subject to examination: United States, 2019.

J. Commodity Futures Contracts

The Fund utilizes derivative instruments to achieve its investment objective. A commodity futures contract is an agreement between counterparties to purchase or sell a specified underlying commodity for a specified price, or to pay or receive a cash amount based on the value of an index or other reference instrument, at a future date. Initial margin deposits required upon entering into futures contracts are satisfied by the segregation of specific securities or cash as collateral with the Commodity Broker. During the period that the commodity futures contracts are open, changes in the value of the contracts are recognized as unrealized gains or losses by recalculating the value of the contracts on a daily basis. Subsequent or variation margin payments are received or made on non-LME commodity futures contracts depending upon whether unrealized gains or losses are incurred. These amounts are reflected as a receivable or payable on the Statements of Financial Condition. For LME contracts, subsequent or variation margin payments are not made and the value of the contracts is presented as net unrealized appreciation (depreciation) on the Statements of Financial Condition. When LME or non-LME contracts are closed or expire, the Fund recognizes a realized gain or loss equal to the difference between the proceeds from, or cost of, the closing transaction and the Fund's basis in the contract. Realized gains (losses) and changes in unrealized appreciation (depreciation) on open positions are determined on a specific identification basis and recognized in the Statements of Income and Expenses in the period in which the contract is closed or the changes occur, respectively.

K. Receivable/(Payable) for LME Contracts

The Fund trades aluminum, copper and zinc commodity futures contracts on the LME. For settlement of futures contracts traded on the LME, cash is not transferred until the settled futures contracts expire. As of September 30, 2022, the Fund had a payable to the Commodity Broker of \$32,497,706, related to net realized losses on LME contracts, which have been closed out but for which the contract was not yet expired. As of December 31, 2021, the Fund had a receivable from the Commodity Broker of \$9,047,339, related to net realized gains on LME contracts which have been closed out but for which the contract was not yet expired.

Note 3 - Financial Instrument Risk

In the normal course of its business, the Fund is a party to financial instruments with off-balance sheet risk. The term "off-balance sheet risk" refers to an unrecorded potential liability that, even though it does not appear on the balance sheet, may result in a future obligation or loss in excess of the amounts shown on the Statements of Financial Condition. The financial instruments used by the Fund are commodity futures contracts, the values of which are based upon an underlying asset and generally represent future commitments that have a reasonable possibility of being settled in cash or through physical delivery. The financial instruments are traded on an exchange and are standardized contracts.

Market risk is the potential for changes in the value of the financial instruments traded by the Fund due to market changes, including fluctuations in commodity prices. In entering into these futures contracts, there exists a market risk that such futures

contracts may be significantly influenced by adverse market conditions, resulting in such futures contracts being less valuable. If the markets should move against all of the futures contracts at the same time, the Fund could experience substantial losses.

Credit risk is the possibility that a loss may occur due to the failure of the Commodity Broker and/or clearing house to perform according to the terms of a futures contract. Credit risk with respect to exchange-traded instruments is reduced to the extent that an exchange or clearing organization acts as a counterparty to the transactions. The Commodity Broker, when acting as the Fund's futures commission merchant ("FCM") in accepting orders for the purchase or sale of domestic futures contracts, is required by CFTC regulations to separately account for and segregate as belonging to the Fund all assets of the Fund relating to domestic futures trading. The Commodity Broker is not allowed to commingle such assets with other assets of the Commodity Broker. In addition, CFTC regulations also require the Commodity Broker to hold in a secure account assets of the Fund related to foreign futures trading. The Fund's risk of loss in the event of counterparty default is typically limited to the amounts recognized in the Statements of Financial Condition and not represented by the futures contract or notional amounts of the instruments.

The Fund has not utilized, nor does it expect to utilize in the future, special purpose entities to facilitate off-balance sheet financing arrangements and has no loan guarantee arrangements or off-balance sheet arrangements of any kind, other than agreements entered into in the normal course of business noted above.

Note 4 – Service Providers and Related Party Agreements

The Trustee

Under the Trust Agreement, Wilmington Trust Company, the trustee of the Fund (the "Trustee"), has the power and authority to execute and file certificates as required by the Delaware Statutory Trust Act and to accept service of process on the Fund in the State of Delaware. The Managing Owner has the exclusive management and control of all aspects of the business of the Fund. The Trustee will serve in that capacity until such time as the Managing Owner removes the Trustee or the Trustee resigns and a successor is appointed by the Managing Owner. The Trustee will have no duty or liability to supervise or monitor the performance of the Managing Owner, nor will the Trustee have any liability for the acts or omissions of the Managing Owner.

The Managing Owner

The Managing Owner serves as the Fund's commodity pool operator, commodity trading advisor and managing owner. The Fund pays the Managing Owner a management fee, monthly in arrears, in an amount equal to 0.85% per annum of the daily NAV of the Fund (the "Management Fee"). The Fund, for cash management purposes, invests in money market mutual funds and/or T-Bill ETFs that are managed by affiliates of the Managing Owner. The indirect portion of the management fee that the Fund incurs through such investments is in addition to the Management Fee paid to the Managing Owner. The Managing Owner has contractually agreed to waive indefinitely the fees that it receives in an amount equal to the indirect management fees that the Fund incurs through its investments in affiliated money market mutual funds and/or affiliated T-Bill ETFs. The Managing Owner may terminate this fee waiver on 60 days' notice.

The Managing Owner waived fees of \$485,946 and \$1,278,215 for the three and nine months ended September 30, 2022, respectively. The Managing Owner waived fees of \$37,645 and \$300,042 for the three and nine months ended September 30, 2021, respectively.

The Distributor

Invesco Distributors, Inc. (the "Distributor") provides certain distribution services to the Fund. Pursuant to the Distribution Services Agreement among the Managing Owner, the Fund and the Distributor, the Distributor assists the Managing Owner and the Fund's administrator, The Bank of New York Mellon, with certain functions and duties relating to distribution and marketing services to the Fund including reviewing and approving marketing materials.

The Managing Owner pays the Distributor a distribution fee out of the Management Fee.

The Commodity Broker

Morgan Stanley & Co. LLC, a Delaware limited liability company, serves as the Fund's futures clearing broker (the "Commodity Broker"). The Commodity Broker is registered with the CFTC as an FCM and is a member of the NFA in such capacity.

A variety of executing brokers execute futures transactions on behalf of the Fund. Such executing brokers give-up all such transactions to the Commodity Broker. In its capacity as clearing broker, the Commodity Broker may execute or receive transactions executed by others and clears all of the Fund's futures transactions and performs certain administrative and custodial services for the Fund. The Commodity Broker is responsible, among other things, for providing periodic accountings of all dealings and actions taken by the Fund during the reporting period, together with an accounting of all securities, cash or other indebtedness or obligations held by it or its nominees for or on behalf of the Fund.

The Administrator, Custodian and Transfer Agent

The Bank of New York Mellon (the "Administrator", "Custodian" and "Transfer Agent") is the administrator, custodian and transfer agent of the Fund. The Fund and the Administrator have entered into separate administrative and accounting, custodian, transfer agency and service agreements (collectively referred to as the "Administration Agreement").

Pursuant to the Administration Agreement, the Administrator performs or supervises the performance of services necessary for the operation and administration of the Fund (other than making investment decisions), including receiving and processing orders from Authorized Participants to create and redeem Creation Units, NAV calculations, accounting and other fund administrative services. The Administrator maintains certain financial books and records, including: Creation Unit creation and redemption records; fund accounting records; ledgers with respect to assets, liabilities, capital, income and expenses; the registrar, transfer journals and related details; and trading and related documents received from the Commodity Broker. The Managing Owner pays the Administrator for its services out of the Management Fee.

Index Sponsor

The Managing Owner, on behalf of the Fund, has appointed Deutsche Bank Securities, Inc. to serve as the index sponsor (the "Index Sponsor"). On February 1, 2021, the provision of index sponsor services transferred back to Deutsche Bank Securities, Inc. from DWS Investment Management Americas, Inc., to whom Deutsche Bank Securities, Inc. had previously assigned such responsibility. The Index Sponsor calculates and publishes the daily index levels and the indicative intraday index levels. Additionally, the Index Sponsor also calculates the indicative value per Share of the Fund throughout each business day.

The Managing Owner pays the Index Sponsor a licensing fee and an index services fee out of the Management Fee for performing its duties.

Note 5 - Deposits with Commodity Broker and Custodian

The Fund defines cash as cash held by the Custodian. There were no cash equivalents held by the Fund as of September 30, 2022 and December 31, 2021.

The Fund may deposit cash, United States Treasury Obligations, T-Bill ETFs and money market mutual funds with the Commodity Broker as margin, to the extent permissible under CFTC rules. The combination of the Fund's deposits with its Commodity Broker of cash and United States Treasury Obligations and the unrealized profit or loss on open futures contracts represents the Fund's overall equity in its broker trading account. To meet the Fund's maintenance margin requirements, the Fund holds United States Treasury Obligations with the Commodity Broker. The Fund transfers cash to the Commodity Broker to satisfy variation margin requirements. The Fund earns interest on any excess cash deposited with the Commodity Broker and incurs interest expense on any deficit balance with the Commodity Broker.

The brokerage agreement with the Commodity Broker provides for the net settlement of all financial instruments covered by the agreement in the event of default or termination of any one contract. The Managing Owner will utilize any excess cash held at the Commodity Broker to offset any realized losses incurred in the commodity futures contracts, if available. To the extent that any excess cash held at the Commodity Broker is not adequate to cover any realized losses, a portion of the United States Treasury Obligations and T-Bill ETFs, if any, on deposit with the Commodity Broker will be sold to make additional cash available. For financial reporting purposes, the Fund offsets financial assets and financial liabilities that are subject to legally enforceable netting arrangements.

The Fund's remaining cash, United States Treasury Obligations, T-Bill ETFs and money market mutual fund holdings are on deposit with the Custodian. The Fund is permitted to temporarily carry a negative or overdrawn balance in its account with the Custodian. The Fund incurs interest expense on any overdraft balance with the Custodian. Such balances, if any at period-end, are shown on the Statements of Financial Condition under the payable caption *Due to custodian*.

Note 6 - Additional Valuation Information

U.S. GAAP defines fair value as the price that would be received to sell an asset or paid to transfer a liability in an orderly transaction between market participants at the measurement date, under current market conditions. U.S. GAAP establishes a hierarchy that prioritizes the inputs to valuation methods, giving the highest priority to readily available unadjusted quoted prices in an active market for identical assets (Level 1) and the lowest priority to significant unobservable inputs (Level 3), generally when market prices are not readily available or are unreliable. Based on the valuation inputs, the securities or other investments are tiered into one of three levels. Changes in valuation methods or market conditions may result in transfers in or out of an investment's assigned level:

- Level 1: Prices are determined using quoted prices in an active market for identical assets.
- Level 2: Prices are determined using other significant observable inputs. Observable inputs are inputs that other market participants may use in pricing a security. These may include quoted prices for similar securities, interest rates, prepayment speeds, credit risk, yield curves, loss severities, default rates, discount rates, volatilities and others.
- Level 3: Prices are determined using significant unobservable inputs. In situations where quoted prices or observable inputs are unavailable (for example, when there is little or no market activity for an investment at the end of the period), unobservable inputs may be used. Unobservable inputs reflect the Fund's own assumptions about the factors market participants would use in determining fair value of the securities or instruments and would be based on the best available information.

The levels assigned to the securities valuations may not be an indication of the risk or liquidity associated with investing in those securities. Because of the inherent uncertainties of valuation, the values reflected in the financial statements may materially differ from the value received upon actual sale of those investments.

The following is a summary of the tiered valuation input levels as of September 30, 2022:

	Level 1	Level 2	Level 3	Total
Investments in Securities				
United States Treasury Obligations	\$ —	\$1,574,205,660	\$ —	\$1,574,205,660
Exchange-Traded Fund	213,489,342	_	_	213,489,342
Money Market Mutual Fund	1,377,968,192			1,377,968,192
Total Investments in Securities	1,591,457,534	1,574,205,660		3,165,663,194
Other Investments—Assets ^(a)				
Commodity Futures Contracts	27,469,581			27,469,581
Other Investments—Liabilities ^(a)				
Commodity Futures Contracts	(230,432,622)			(230,432,622)
Total Other Investments	_(202,963,041)			(202,963,041)
Total Investments	\$1,388,494,493	\$1,574,205,660	\$	\$2,962,700,153

⁽a) Unrealized appreciation (depreciation).

The following is a summary of the tiered valuation input levels as of December 31, 2021:

	Level 1	Level 2	Level 3	Total
Investments in Securities				
United States Treasury Obligations	\$ —	\$ 622,017,111	\$ —	\$ 622,017,111
Exchange-Traded Fund	192,860,687	_	_	192,860,687
Money Market Mutual Fund	1,811,356,075			1,811,356,075
Total Investments in Securities	2,004,216,762	622,017,111	_	2,626,233,873
Other Investments—Assets ^(a)				
Commodity Futures Contracts	166,506,279			166,506,279
Other Investments—Liabilities ^(a)				
Commodity Futures Contracts	(3,137,505)	<u> </u>		(3,137,505)
Total Other Investments	163,368,774			163,368,774
Total Investments	\$2,167,585,536	\$ 622,017,111	<u>\$</u>	\$2,789,602,647

⁽a) Unrealized appreciation (depreciation).

Note 7 – Derivative Instruments

The Fair Value of Derivative Instruments is as follows:

	Septembe	r 30, 2022	December	31, 2021	
Risk Exposure/Derivative Type (a)	Assets	Liabilities	Assets	Liabilities	
Commodity risk					
Commodity Futures Contracts	\$ 27,469,581	\$(230,432,622)	\$ 166,506,279	\$ (3,137,505)	

Includes cumulative appreciation (depreciation) of commodity futures contracts. Only the current day's variation margin receivable (payable) is reported in the September 30, 2022 and December 31, 2021 Statements of Financial Condition for non-LME Commodity Futures Contracts.

The Effect of Derivative Instruments on the Statements of Income and Expenses is as follows:

	Location of Gain (Loss) on Derivatives		For the Three I Septem				
Risk Exposure/Derivative Type	Recognized in Income		2022		2021		
Commodity risk							
Commodity Futures Contracts	Net Realized Gain (Loss)	\$	(184,796,978)	\$	122,752,700		
	Net Change in Unrealized Gain (Loss)		(213,060,889)		(2,944,603)		
Total		\$	(397,857,867)	\$	119,808,097		
	Location of Gain (Loss) on Derivatives	_	For the Nine M Septem				
Risk Exposure/Derivative Type	Recognized in Income		2022		2021		
Commodity risk							
Commodity Futures Contracts	Net Realized Gain (Loss)	\$	817,002,774	\$	400,584,654		
	Net Change in Unrealized Gain (Loss)		(366,331,815)		227,945,528		
Total		\$	450,670,959	\$	628,530,182		

The table below summarizes the average monthly notional value of futures contracts outstanding during the period:

	For the Three I	Months Ended	For the Nine Months Ended		
	Septem	ber 30,	September 30,		
	2022	2021	2022	2021	
Average Notional Value	\$3,645,601,807	\$3,645,601,807 \$2,497,081,075		\$2,120,736,370	

Note 8 – Investments in Affiliates

The Invesco Treasury Collateral ETF is an investment company registered under the Investment Company Act of 1940, as amended, whose shares are primarily purchased and sold on a national securities exchange. In seeking its investment objective, the Invesco Treasury Collateral ETF primarily holds U.S. Treasury Obligations that: (i) are issued in U.S. Dollars; (ii) have a minimum remaining maturity of at least one month and a maximum remaining maturity of 12 months at the time of rebalance; and (iii) have a minimum amount outstanding of \$300 million. Because it is advised by the Managing Owner, the Invesco Treasury Collateral ETF is an affiliate of the Fund.

The Invesco Government & Agency Portfolio and the Fund are advised by investment advisers under common control of Invesco Ltd., and therefore the Invesco Government & Agency Portfolio is considered to be affiliated with the Fund.

The following is a summary of the transactions in, and earnings from, investments in affiliates for the three and nine months ended September 30, 2022.

,	Value 06/30/2022	Purchases at Cost	Proceeds from Sales	Change in Unrealized Appreciation (Depreciation)	Realized Gain (Loss)	Value 09/30/2022	Dividend Income
Invesco Treasury Collateral ETF	\$ 192,815,040	\$ 21,093,800	\$ —	\$ (419,498)	\$	\$ 213,489,342	\$ 949,873
Investments in Affiliated Money Market Funds:							
Invesco Government & Agency							
Portfolio, Institutional Class			(2,349,789,373)			1,377,968,192	
Total	\$2,667,017,135	<u>\$1,274,649,270</u>	\$(2,349,789,373)	\$ (419,498)	<u> </u>	\$1,591,457,534	\$10,146,290
	Value 12/31/2021	Purchases at Cost	Proceeds from Sales	Change in Unrealized Appreciation (Depreciation)	Realized Gain (Loss)	Value 09/30/2022	Dividend Income
Invesco Treasury Collateral ETF			Sales	Unrealized Appreciation	Gain (Loss)	Value 09/30/2022 \$ 213,489,342	Income
	12/31/2021		Sales	Unrealized Appreciation (Depreciation)	Gain (Loss)		Income
ETF Investments in Affiliated Money	\$ 192,860,687	\$ 21,093,800	Sales	Unrealized Appreciation (Depreciation) \$ (465,145)	Gain (Loss)		Income \$ 1,091,983

The following is a summary of the transactions in, and earnings from, investments in affiliates for the three and nine months ended September 30, 2021.

•		Value 06/30/2021	Pi	urchases at Cost		eds from ales	Į Aj	Change in Jnrealized ppreciation epreciation)	Real Ga (Lo		Valı	ue 09/30/2021	Dividend Income
Invesco Treasury Collateral ETF	\$	180,949,308	\$	11,994,566	\$	_	\$	(19,280)	\$	_	\$ 1	192,924,594	\$ 1
Investments in Affiliated Money Market Funds:													
Invesco Government & Agency													
Portfolio, Institutional Class	_1	,306,434,727	83	33,710,150	(933,	912,192)				1,2	206,232,685	79,175
Total	\$1	,487,384,035	\$84	45,704,716	\$(933,	912,192	<u>\$</u>	(19,280)	\$		\$1,3	399,157,279	\$ 79,176

				Change in			
				Unrealized	Realized		
	Value		Proceeds from	Appreciation	Gain		Dividend
	12/31/2020	Purchases at Cost	Sales	(Depreciation)	(Loss)	Value 09/30/2021	Income
Invesco Treasury Collateral ETF	\$180,949,308	\$ 11,994,566	\$	\$ (19,280)	\$ —	\$ 192,924,594	\$ 29,300
Investments in Affiliated Money							
Market Funds:							
Invesco Government & Agency							
Portfolio, Institutional Class	710,155,447	2,893,213,343	(2,397,136,105)			1,206,232,685	220,869
Total	\$891,104,755	\$2,905,207,909	\$(2,397,136,105)	\$ (19,280)	<u>\$</u>	\$1,399,157,279	\$250,169

Change in

Note 9 - Share Purchases and Redemptions

(a) Purchases

On any business day, an Authorized Participant may place an order with the Transfer Agent to create one or more Creation Units. Each Creation Unit consists of a block of 100,000 Shares. For purposes of processing both creation and redemption orders, a "business day" means any day other than a day when banks in New York City are required or permitted to be closed. Creation orders must be placed by 10:00 a.m., Eastern Time. The day on which the Transfer Agent receives a valid creation order is the creation order date. The day on which a creation order is settled is the creation order settlement date. Cash settlement occurs at the creation order settlement date. As provided below, the creation order settlement date may occur up to two business days after the creation order date. By placing a creation order, and prior to delivery of such Creation Units, an Authorized Participant's Depository Trust Company ("DTC") account is charged the non-refundable transaction fee due for the creation order.

Unless otherwise agreed to by the Managing Owner and the Authorized Participant as provided in the next sentence, Creation Units are issued on the creation order settlement date as of 2:45 p.m., Eastern Time, on the business day immediately following the creation order date at the applicable NAV per Share as of the closing time of the NYSE Arca or the last to close of the exchanges on which its futures contracts are traded, whichever is later, on the creation order date, but only if the required payment has been timely received. Upon submission of a creation order, the Authorized Participant may request the Managing Owner to agree to a creation order settlement date up to two business days after the creation order date.

(b) Redemptions

On any business day, an Authorized Participant may place an order with the Transfer Agent to redeem one or more Creation Units. Redemption orders must be placed by 10:00 a.m., Eastern Time. The day on which the Managing Owner receives a valid redemption order is the redemption order date. The day on which a redemption order is settled is the redemption order settlement date. Cash settlement occurs at the redemption order settlement date. As provided below, the redemption order settlement date may occur up to two business days after the redemption order date. The redemption procedures allow Authorized Participants to redeem Creation Units. Individual Shareholders may not redeem directly from the Fund. Instead, individual Shareholders may only redeem Shares in integral multiples of 100,000 and only through an Authorized Participant.

Unless otherwise agreed to by the Managing Owner and the Authorized Participant as provided in the next sentence, by placing a redemption order, an Authorized Participant agrees to deliver the Creation Units to be redeemed through DTC's book-entry system to the Fund no later than the redemption order settlement date as of 2:45 p.m., Eastern Time, on the business day immediately following the redemption order date. Upon submission of a redemption order, the Authorized Participant may request the Managing Owner to agree to a redemption order settlement date up to two business days after the redemption order date. By placing a redemption order, and prior to receipt of the redemption proceeds, an Authorized Participant's DTC account is charged the non-refundable transaction fee due for the redemption order.

The redemption proceeds from the Fund consist of the cash redemption amount. The cash redemption amount is equal to the NAV of the number of Creation Unit(s) requested in the Authorized Participant's redemption order as of the closing time of the NYSE Arca or the last to close of the exchanges on which the Fund's futures contracts are traded, whichever is later, on the redemption order date. The Managing Owner will distribute the cash redemption amount at the redemption order settlement date as of 2:45 p.m., Eastern Time, on the redemption order settlement date through DTC to the account of the Authorized Participant as recorded on DTC's bookentry system.

The redemption proceeds due from the Fund are delivered to the Authorized Participant at 2:45 p.m., Eastern Time, on the redemption order settlement date if, by such time, the Fund's DTC account has been credited with the Creation Units to be redeemed. If the Fund's DTC account has not been credited with all of the Creation Units to be redeemed by such time, the redemption distribution is delivered to the extent of whole Creation Units received. Any remainder of the redemption distribution is delivered on the next business day to the extent of remaining whole Creation Units received if the Transfer Agent receives the fee applicable to the extension of the redemption distribution date which the Managing Owner may, from time-to-time, determine and the remaining Creation Units to be redeemed are credited to the Fund's DTC account by 2:45 p.m., Eastern Time, on such next business day. Any further outstanding amount of the redemption order will be cancelled. The Managing Owner is also authorized to deliver the

redemption distribution notwithstanding that the Creation Units to be redeemed are not credited to the Fund's DTC account by 2:45 p.m., Eastern Time, on the redemption order settlement date if the Authorized Participant has collateralized its obligation to deliver the Creation Units through DTC's book-entry system on such terms as the Managing Owner may determine from time-to-time.

Note 10 - Commitments and Contingencies

The Managing Owner, either in its own capacity or in its capacity as the Managing Owner and on behalf of the Fund, has entered into various service agreements that contain a variety of representations, or provide indemnification provisions related to certain risks service providers undertake in performing services for the Fund. The Trust Agreement provides for the Fund to indemnify the Managing Owner and any affiliate of the Managing Owner that provides services to the Fund to the maximum extent permitted by applicable law, subject to certain exceptions for disqualifying conduct by the Managing Owner or such an affiliate. The Fund's maximum exposure under these arrangements is unknown as this would involve future claims that may be made against the Fund that have not yet occurred. Further, the Fund has not had prior claims or losses pursuant to these contracts. Accordingly, the Managing Owner expects the risk of loss to be remote.

Note 11 - Financial Highlights

The Fund is presenting the following NAV and financial highlights related to investment performance for a Share outstanding for the three and nine months ended September 30, 2022 and 2021. An individual investor's return and ratios may vary based on the timing of capital transactions.

NAV per Share is the NAV of the Fund divided by the number of outstanding Shares at the date of each respective period presented.

presented.	Three Months Ended September 30,			Nine Months Ended September 30,				
	2022 2021		2022			2021		
Net Asset Value								
Net asset value per Share, beginning of period	\$	26.61	\$	19.23	\$	20.72	\$	14.66
Net realized and change in unrealized gain (loss) on United States								
Treasury Obligations, Affiliated Investments and Commodity								
Futures Contracts (a)		(2.74)		0.98		3.20		5.62
Net investment income (loss) (b)		0.06		(0.04)		0.01		(0.11)
Net income (loss)		(2.68)		0.94		3.21		5.51
Net asset value per Share, end of period	\$	23.93	\$	20.17	\$	23.93	\$	20.17
Market value per Share, beginning of period (c)	\$	26.64	\$	19.25	\$	20.78	\$	14.70
Market value per Share, end of period (c)	\$	23.91	\$	20.20	\$	23.91	\$	20.20
Ratio to average Net Assets (d)								
Net investment income (loss)		1.00%	_	(0.83)%		0.05%		(0.81)%
Expenses, after waivers		0.84%		0.86%		0.83%	,	0.85%
Expenses, prior to waivers		0.89%		0.87%		0.88%		0.87%
Total Return, at net asset value (e)		(10.07)%	, <u> </u>	4.89%		15.49%		37.59%
Total Return, at market value (e)		(10.25)%		4.93%		15.06%	, <u> </u>	37.41%

⁽a) Net realized and change in unrealized gain (loss) on United States Treasury Obligations, Affiliated Investments and Commodity Futures Contracts per share may not correlate with the Fund's net realized and unrealized gain (loss) due to timing of shareholder transactions in relation to the fluctuating market values of the Fund's investments.

⁽b) Based on average shares outstanding.

⁽c) The mean between the last bid and ask prices.

⁽d) Annualized.

Total Return, at NAV is calculated assuming an initial investment made at the NAV at the beginning of the period, reinvestment of all dividends and distributions at NAV during the period, and redemption of Shares at NAV on the last day of the period. Total Return, at NAV includes adjustments in accordance with U.S. GAAP and as such, the NAV for financial reporting purposes and the returns based upon those NAVs may differ from the NAVs and returns for shareholder transactions. Total Return, at market value is calculated assuming an initial investment made at the market value at the beginning of the period, reinvestment of all dividends and distributions at market value during the period, and redemption of Shares at the market value on the last day of the period. Not annualized for periods less than one year, if applicable.

ITEM 2. MANAGEMENT'S DISCUSSION AND ANALYSIS OF FINANCIAL CONDITION AND RESULTS OF OPERATIONS.

This information should be read in conjunction with the financial statements and notes included in Item 1 of Part I of this Ouarterly Report on Form 10-O (the "Report"). This Report includes forward-looking statements within the meaning of Section 27A of the Securities Act of 1933, as amended (the "Securities Act"), and Section 21E of the Securities Exchange Act of 1934, as amended (the "Exchange Act"), that involve substantial risks and uncertainties. The matters discussed throughout this Report that are not historical facts are forward-looking statements. These forward-looking statements are based on the Fund's and Invesco Capital Management LLC's (the "Managing Owner") current expectations, estimates and projections about the future results, performance, prospects and opportunities of the Fund and the Fund's business and industry and their beliefs and assumptions about future events and speak only as of the date on which they are made. Words such as "anticipate," "expect," "intend," "plan," "believe," "seek," "outlook" and "estimate," as well as similar words and phrases, signify forward-looking statements. Forward-looking statements are not guarantees of future results. Future economic and industry trends that could potentially impact the Fund and its performance are difficult to predict. Conditions and important factors, risks and uncertainties in the markets for financial instruments that the Fund trades, in the markets for related physical commodities, in the legal and regulatory regimes applicable to the Managing Owner, the Fund, and the Fund's service providers, in the broader economy and in global politics may cause actual results to differ materially from those expressed by such forward-looking statements. There can be no assurance that the forward-looking statements included in this Report will prove to be accurate. Factors that could cause results to differ from those expressed in the forward-looking statements are subject to a number of risks, uncertainties and other factors, including those described in the "Risk Factors" section of the Fund's Prospectus and elsewhere in the Prospectus and in other SEC filings by the Fund, as well as the following:

- Risks and uncertainty related to the ongoing COVID-19 pandemic and any other adverse public health developments;
- Risks related to geopolitical conflict, including the on-going hostilities in Ukraine, acts of terrorism, mass casualty events, social unrest, civil disturbance or disobedience;
- Risks related to market volatility and fluctuations in the price of assets held by the Fund, including the imposition of trading limitations or trading halts, and the potential loss of investment;
- Risks that the market price of Shares will not correspond to NAV;
- Risks related to market competition;
- Risks related to the market conditions unique to futures contracts; and
- Risks related to the impact of regulatory actions, such as position limits, accountability levels and daily limits.

You should not place undue reliance on any forward-looking statements. Except as expressly required by the Federal securities laws, the Fund and the Managing Owner undertake no obligation to publicly update or revise any forward-looking statements or the risks, uncertainties or other factors described in this Report, as a result of new information, future events or changed circumstances or for any other reason after the date of this Report.

Overview/Introduction

Invesco DB Commodity Index Tracking Fund (the "Fund") was formed as a Delaware statutory trust on May 23, 2005. The term of the Fund is perpetual (unless terminated earlier in certain circumstances) as provided for in the Fifth Amended and Restated Declaration of Trust and Trust Agreement of the Fund, as amended (the "Trust Agreement"). The Fund has an unlimited number of shares authorized for issuance.

Invesco Capital Management LLC ("Invesco") has served as the managing owner (the "Managing Owner"), commodity pool operator and commodity trading advisor of the Fund since February 23, 2015. The Managing Owner is registered with the Commodity Futures Trading Commission (the "CFTC") as a commodity pool operator and a commodity trading advisor, and it is a member firm of the National Futures Association ("NFA").

The Fund seeks to track changes, whether positive or negative, in the level of the DBIQ Optimum Yield Diversified Commodity Index Excess ReturnTM (the "Index") over time, plus the excess, if any, of the sum of the Fund's interest income from its holdings of United States Treasury Obligations ("Treasury Income"), dividends from its holdings in money market mutual funds (affiliated or otherwise) ("Money Market Income") and dividends or distributions of capital gains from its holdings of T-Bill ETFs (as defined below) ("T-Bill ETF Income") over the expenses of the Fund. The Fund invests in futures contracts in an attempt to track its Index. The Index is intended to reflect the change in market value of the commodity sector. The commodities comprising the Index are Light Sweet Crude Oil, Ultra-Low Sulphur Diesel (also commonly known as Heating Oil), Aluminum, Gold, Corn, Wheat, Brent Crude Oil, Copper Grade A, Natural Gas, RBOB Gasoline (reformulated gasoline blendstock for oxygen blending, or "RBOB"), Silver, Soybeans, Sugar and Zinc (each, an "Index Commodity," and collectively, the "Index Commodities").

The Fund may invest directly in United States Treasury Obligations. The Fund may also gain exposure to United States Treasury Obligations through investments in exchange-traded funds ("ETFs") (affiliated or otherwise) that track indexes that measure the performance of United States Treasury Obligations with a maximum remaining maturity of up to 12 months ("T-Bill ETFs"). The Fund holds as collateral United States Treasury Obligations, money market mutual funds and T-Bill ETFs (affiliated or otherwise), if any, for margin and/or cash management purposes. While the Fund's performance reflects the appreciation and depreciation of those holdings, the Fund's performance, whether positive or negative, is driven primarily by its strategy of trading futures contracts with the aim of seeking to track the Index.

The Fund pursues its investment objective by investing in a portfolio of exchange-traded commodity futures contracts that expire in a specific month and trade on a specific exchange (the "Index Contracts") in the Index Commodities. The notional amounts of each Index Commodity included in the Index are broadly in proportion to historic levels of the world's production and stocks of the Index Commodities. The Fund also holds United States Treasury Obligations and T-Bill ETFs, if any, for deposit with Morgan Stanley & Co. LLC, the Fund's commodity broker (the "Commodity Broker") as margin, to the extent permissible under CFTC rules and United States Treasury Obligations, cash, money market mutual funds and T-Bill ETFs (affiliated or otherwise), if any, on deposit with The Bank of New York Mellon (the "Custodian"), for cash management purposes. The aggregate notional value of the commodity futures contracts owned by the Fund is expected to approximate the aggregate net asset value ("NAV") of the Fund, as opposed to the aggregate Index value.

The CFTC and certain futures exchanges impose position limits on futures contracts, including on Index Contracts. As the Fund approaches or reaches position limits with respect to an Index Commodity, the Fund may commence investing in Index Contracts that reference other Index Commodities. In those circumstances, the Fund may also trade in futures contracts based on commodities other than Index Commodities that the Managing Owner reasonably believes tend to exhibit trading prices that correlate with an Index Contract.

The Managing Owner may determine to invest in other futures contracts if at any time it is impractical or inefficient to gain full or partial exposure to an Index Commodity through the use of Index Contracts. These other futures contracts may or may not be based on an Index Commodity. When they are not, the Managing Owner may seek to select futures contracts that it reasonably believes tend to exhibit trading prices that correlate with an Index Contract.

The Shares are intended to provide investment results that generally correspond to the changes, positive or negative, in the levels of the Index over time. The value of the Shares is expected to fluctuate in relation to changes in the value of the Fund's portfolio. The market price of the Shares may not be identical to the NAV per Share, but these two valuations are expected to be very close.

Index Description

The Managing Owner pays Deutsche Bank Securities, Inc. (the "Index Sponsor") a licensing fee and an index services fee for performing its duties.

These fees constitute a portion of the routine operational, administrative and other ordinary expenses which are paid out of the management fee paid to the Managing Owner ("Management Fee") and are not charged to or reimbursed by the Fund.

Neither the Managing Owner nor any affiliate of the Managing Owner has any rights to influence the selection of the futures contracts underlying the Index. The Managing Owner has entered into a license agreement with the Index Sponsor to use the Index.

The Fund is not sponsored or endorsed by Deutsche Bank AG, Deutsche Bank Securities, Inc. or any subsidiary or affiliate of Deutsche Bank AG or Deutsche Bank Securities, Inc. (collectively, "Deutsche Bank"). The DBIQ Optimum Yield Diversified Commodity Index Excess ReturnTM (the "Index") is the exclusive property of Deutsche Bank Securities, Inc. "DBIQ" and "Optimum Yield" are service marks of Deutsche Bank AG and have been licensed for use for certain purposes by Deutsche Bank Securities, Inc. Neither Deutsche Bank nor any other party involved in, or related to, making or compiling the Index makes any representation or warranty, express or implied, concerning the Index, the Fund or the advisability of investing in securities generally. Neither Deutsche Bank nor any other party involved in, or related to, making or compiling the Index has any obligation to take the needs of the Managing Owner or its clients into consideration in determining, composing or calculating the Index. Neither Deutsche Bank nor any other party involved in, or related to, making or compiling the Index is responsible for or has participated in the determination of the timing of, prices at, quantities or valuation of the Fund. Neither Deutsche Bank nor any other party involved in, or related to, making or compiling the Index has any obligation or liability in connection with the administration or trading of the Fund.

NEITHER DEUTSCHE BANK NOR ANY OTHER PARTY INVOLVED IN, OR RELATED TO, MAKING OR COMPILING THE INDEX, WARRANTS OR GUARANTEES THE ACCURACY AND/OR THE COMPLETENESS OF THE INDEX OR ANY DATA INCLUDED THEREIN AND SHALL HAVE NO LIABILITY FOR ANY ERRORS, OMISSIONS, OR INTERRUPTIONS THEREIN. NEITHER DEUTSCHE BANK NOR ANY OTHER PARTY INVOLVED IN, OR RELATED TO, MAKING OR COMPILING THE INDEX, MAKES ANY WARRANTY, EXPRESS OR IMPLIED, AS TO RESULTS TO BE OBTAINED BY INVESCO CAPITAL MANAGEMENT LLC FROM THE USE OF THE INDEX OR ANY DATA INCLUDED THEREIN. NEITHER DEUTSCHE BANK NOR ANY OTHER PARTY INVOLVED IN, OR RELATED TO, MAKING OR COMPILING THE INDEX, MAKES ANY EXPRESS OR IMPLIED WARRANTIES, AND EXPRESSLY DISCLAIMS ALL WARRANTIES, OF MERCHANTABILITY OR FITNESS FOR A PARTICULAR PURPOSE OR USE WITH RESPECT TO THE INDEX OR ANY DATA INCLUDED THEREIN. WITHOUT LIMITING ANY OF THE FOREGOING, IN NO EVENT SHALL DEUTSCHE BANK OR ANY OTHER PARTY INVOLVED IN, OR RELATED TO, MAKING OR COMPILING THE INDEX HAVE ANY LIABILITY FOR DIRECT, INDIRECT, PUNITIVE, SPECIAL, CONSEQUENTIAL OR ANY OTHER DAMAGES OR LOSSES (INCLUDING LOST PROFITS), EVEN IF NOTIFIED OF THE POSSIBILITY THEREOF. EXCEPT AS EXPRESSLY PROVIDED TO THE CONTRARY, THERE ARE NO THIRD PARTY BENEFICIARIES OF ANY AGREEMENTS OR ARRANGEMENTS BETWEEN DEUTSCHE BANK AND INVESCO CAPITAL MANAGEMENT LLC.

No purchaser, seller or holder of the Shares of this Fund, or any other person or entity, should use or refer to any Deutsche Bank trade name, trademark or service mark to sponsor, endorse, market or promote this Fund without first contacting Deutsche Bank to determine whether Deutsche Bank's permission is required. Under no circumstances may any person or entity claim any affiliation with Deutsche Bank without the written permission of Deutsche Bank.

The Index Sponsor may from time-to-time subcontract the provision of the calculation and other services described below to one or more third parties.

The Index is composed of notional amounts of each of the underlying Index Commodities. The notional amount of each Index Commodity included in the Index is intended to reflect the changes in market value of each such Index Commodity within the Index. The closing level of the Index is calculated on each business day by the Index Sponsor based on the closing price of the commodity futures contracts for each of the Index Commodities and the notional amount of such Index Commodity.

The Index is rebalanced annually in November to ensure that each of the Index Commodities is weighted in the same proportion that such Index Commodities were weighted on September 3, 1997. The composition of the Index may be adjusted in the event that the Index Sponsor is not able to calculate the closing prices of the Index Commodities.

The following table reflects the Fund weights of each Index Commodity, or related futures contracts, as applicable, as of September 30, 2022:

Index Commodity	Fund Weight (%)
Aluminum	3.15%
Brent Crude Oil	12.31
Copper Grade A	2.89
Corn	5.89
Gold	6.36
Light Sweet Crude Oil (WTI)	11.14
Natural Gas	8.42
RBOB Gasoline	12.11
Silver	1.35
Soybeans	5.67
Sugar	4.57
Ultra-Low Sulphur Diesel	16.92
Wheat	5.77
Zinc	3.45
Closing Level as of September 30, 2022:	100.00%

Please see http://www.invesco.com/ETFs with respect to the most recently available weighted composition of the Fund and the composition of the Index.

Market Risk

Trading in futures contracts involves the Fund entering into contractual commitments to purchase a particular commodity at a specified date and price. The market risk associated with the Fund's commitments to purchase commodities is limited to the gross or face amount of the contracts held.

The Fund's exposure to market risk is also influenced by a number of factors including the volatility of interest rates and foreign currency exchange rates, the liquidity of the markets in which the contracts are traded and the relationships among the contracts held. The inherent uncertainty of the Fund's trading as well as the development of drastic market occurrences could ultimately lead to a loss of all or substantially all of the investors' capital.

Credit Risk

When the Fund enters into futures contracts, the Fund is exposed to credit risk that the counterparty to the contract will not meet its obligations. The counterparty for futures contracts traded on United States and on most foreign futures exchanges is the clearing house associated with the particular exchange. In general, clearing houses are backed by their corporate members who may be required to share in the financial burden resulting from the nonperformance by one of their members and, as such, is designed to disperse and mitigate the credit risk posed by any other one member. In cases where the clearing house is not backed by the clearing members (i.e., some foreign exchanges), it may be backed by a consortium of banks or other financial institutions. There can be no assurance that any counterparty, clearing member or clearinghouse will meet its obligations to the Fund.

The Commodity Broker, when acting as the Fund's futures commission merchant ("FCM") in accepting orders for the purchase or sale of domestic futures contracts, is required by CFTC regulations to separately account for and segregate as belonging to the Fund all assets of the Fund relating to domestic futures trading. The Commodity Broker is not allowed to commingle such assets with other assets of the Commodity Broker. In addition, CFTC regulations also require the Commodity Broker to hold in a secure account assets

of the Fund related to foreign futures trading. While these legal requirements are designed to protect the customers of FCMs, a failure by the Commodity Broker to comply with those requirements would be likely to have a material adverse effect on the Fund in the event that the Commodity Broker became insolvent or suffered other financial distress.

Liquidity

The Fund's entire source of capital is derived from the Fund's offering of Shares to Authorized Participants. The Fund in turn allocates its net assets to commodity futures trading. A significant portion of the NAV is held in United States Treasury Obligations, which may be used as margin for the Fund's trading in commodity futures contracts and United States Treasury Obligations, money market mutual funds, cash and T-Bill ETFs, if any, which may be used for cash management purposes. The percentage that United States Treasury Obligations bear to the total net assets will vary from period to period as the market values of the Fund's commodity interests change. A portion of the Fund's United States Treasury Obligations are held for deposit with the Commodity Broker to meet margin requirements. All remaining cash, money market mutual funds, T-Bill ETFs, if any, and United States Treasury Obligations are on deposit with the Custodian. Interest earned on the Fund's interest-bearing funds and dividends from the Fund's holdings of money market mutual funds are paid to the Fund. Any dividends or distributions of capital gains received from the Fund's holdings of T-Bill ETFs, if any, are paid to the Fund.

The Fund's commodity futures contracts may be subject to periods of illiquidity because of market conditions, regulatory considerations or for other reasons. For example, U.S. futures exchanges and some foreign exchanges have regulations that limit the amount of fluctuation in futures contract prices that may occur during a single business day. These limits are generally referred to as "daily price fluctuation limits" or "daily limits," and the maximum or minimum price of a contract on any given day as a result of these limits is referred to as a "limit price." Once a limit price has been reached in a particular contract, it is usually the case that no trades may be made at a different price than specified in the limit. The duration of limit prices generally varies. Limit prices may have the effect of precluding the Fund from trading in a particular contract or requiring the Fund to liquidate contracts at disadvantageous times or prices. Either of those outcomes could adversely affect the Fund's ability to pursue its investment objective.

Because the Fund trades futures contracts, its capital is at risk due to changes in the value of futures contracts (market risk) or the inability of counterparties (including the Commodity Broker and/or exchange clearinghouses) to perform under the terms of the contracts (credit risk).

On any business day, an Authorized Participant may place an order with the Transfer Agent to redeem one or more blocks of 100,000 Shares ("Creation Units"). Redemption orders must be placed by 10:00 a.m., Eastern Time. The day on which the Managing Owner receives a valid redemption order is the redemption order date. The day on which a redemption order is settled is the redemption order settlement date. As provided below, the redemption order settlement date may occur up to two business days after the redemption order date. Redemption orders are irrevocable. The redemption procedures allow Authorized Participants to redeem Creation Units. Individual Shareholders may not redeem directly from the Fund. Instead, individual Shareholders may only redeem Shares in integral multiples of 100,000 and only through an Authorized Participant.

Unless otherwise agreed to by the Managing Owner and the Authorized Participant as provided in the next sentence, by placing a redemption order, an Authorized Participant agrees to deliver the Creation Units to be redeemed through DTC's book-entry system to the Fund no later than the redemption order settlement date as of 2:45 p.m., Eastern Time, on the business day immediately following the redemption order date. Upon submission of a redemption order, the Authorized Participant may request the Managing Owner to agree to a redemption order settlement date up to two business days after the redemption order date. By placing a redemption order, and prior to receipt of the redemption proceeds, an Authorized Participant's DTC account is charged the non-refundable transaction fee due for the redemption order.

Redemption orders may be placed either (i) through the Continuous Net Settlement ("CNS") clearing processes of the National Securities Clearing Corporation (the "NSCC") (the "CNS Clearing Process") or (ii) if outside the CNS Clearing Process, only through the facilities of The Depository Trust Company ("DTC" or the "Depository") (the "DTC Process"), or a successor depository, and only in exchange for cash. By placing a redemption order, and prior to receipt of the redemption proceeds, an Authorized Participant's DTC account is charged the non-refundable transaction fee due for the redemption order and such fee is not borne by the Fund.

The Fund is unaware of any known trends or any known demands, commitments, events or uncertainties that will result in or that are reasonably likely to result in the registrant's liquidity increasing or decreasing in any material way.

Capital Resources

The Fund does not have any material cash requirements as of the end of the latest fiscal period. The Fund is unaware of any known material trends, favorable or unfavorable, in the Fund's capital resources.

In the normal course of its business, the Fund is a party to financial instruments with off-balance sheet risk. The term "off-balance sheet risk" refers to an unrecorded potential liability that, even though it does not appear on the balance sheet, may result in a future obligation or loss. The financial instruments used by the Fund are commodity futures, the values of which are based upon an underlying asset and generally represent future commitments which have a reasonable possibility to be settled in cash or through physical delivery. The financial instruments are traded on an exchange and are standardized contracts.

The Fund has not utilized, nor does it expect to utilize in the future, special purpose entities to facilitate off-balance sheet financing arrangements and has no loan guarantee arrangements or off-balance sheet arrangements of any kind, other than agreements entered into in the normal course of business noted above, which may include indemnification provisions related to certain risks service providers undertake in providing services to the Fund. While the Fund's exposure under such indemnification provisions cannot be estimated, these general business indemnifications are not expected to have a material impact on the Fund's financial position. The Managing Owner expects the risk of loss relating to indemnification to be remote.

The Fund has financial obligations to the Managing Owner and the Commodity Broker under the Trust Agreement and its agreement with the Commodity Broker (the "Commodity Broker Agreement"), respectively. Management Fee payments made to the Managing Owner, pursuant to the Trust Agreement, are calculated as a fixed percentage of the Fund's NAV. Commission payments to the Commodity Broker, pursuant to the Commodity Broker Agreement, are on a contract-by-contract, or round-turn, basis. As such, the Managing Owner cannot anticipate the number of payments that will be required under these arrangements for future periods as NAVs and trading activity will not be known until a future date. The Fund's agreement with the Commodity Broker may be terminated by either party for various reasons. All Management Fees and commission payments are paid to the Managing Owner and the Commodity Broker, respectively.

Cash Flows

A primary cash flow activity of the Fund is to raise capital from Authorized Participants through the issuance of Shares. This cash is used to invest in United States Treasury Obligations, money market mutual funds and T-Bill ETFs, if any, and to meet margin requirements as a result of the positions taken in futures contracts to match the fluctuations of the Index.

As of the date of this Report, each of BMO Capital Markets Corp., BNP Paribas Securities Corp., Cantor Fitzgerald & Co., Citadel Securities LLC, Citigroup Global Markets Inc., Credit Suisse Securities (USA) LLC, Deutsche Bank Securities Inc., Goldman Sachs & Co., Goldman Sachs Execution & Clearing LP, Interactive Brokers LLC, Jefferies LLC, JP Morgan Securities Inc., Merrill Lynch Professional Clearing Corp., Morgan Stanley & Co. LLC, Nomura Securities International Inc., RBC Capital Markets LLC, SG Americas Securities LLC, UBS Securities LLC, Virtu Americas LLC and Virtu Financial Capital Markets LLC has executed a Participant Agreement and are the only Authorized Participants.

Operating Activities

Net cash flow provided by (used in) operating activities was \$54.0 million and \$(525.8) million for the nine months ended September 30, 2022 and 2021, respectively. These amounts primarily include net income (loss), net purchases and sales of money market mutual funds and net purchases and sales of United States Treasury Obligations and affiliated investments. The Fund invests in United States Treasury Obligations, money market mutual funds and T-Bill ETFs (affiliated or otherwise), if any, for margin and/or cash management purposes. While the Fund's performance reflects the appreciation and depreciation of those holdings, the Fund's performance, whether positive or negative, is driven primarily by its strategy of trading futures contracts with the aim of seeking to track the Index.

During the nine months ended September 30, 2022, \$2,247.0 million was paid to purchase United States Treasury Obligations and \$1,302.0 million was received from sales and maturing United States Treasury Obligations. During the nine months ended September 30, 2021, \$1,445.7 million was paid to purchase United States Treasury Obligations and \$804.0 million was received from sales and maturing United States Treasury Obligations. \$6,553.6 million was received from sales of affiliated investments and \$6,141.3 million was paid to purchase affiliated investments during the nine months ended September 30, 2022. \$2,397.1 million was received from sales of affiliated investments and \$2,905.2 million was paid to purchase affiliated investments during the nine months ended September 30, 2021.

Financing Activities

The Fund's net cash flow provided by (used in) financing activities was \$(54.0) million and \$518.3 million during the nine months ended September 30, 2022 and 2021, respectively. This included \$2,196.8 million and \$1,293.1 million from Shares purchased by Authorized Participants and \$2,250.8 million and \$774.9 million from Shares redeemed by Authorized Participants during the nine months ended September 30, 2022 and 2021, respectively.

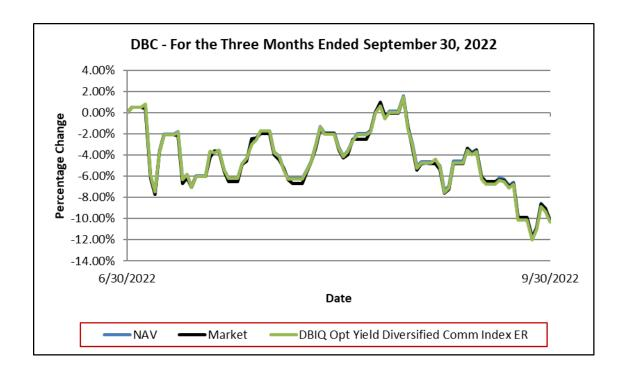
Results of Operations

FOR THE THREE AND NINE MONTHS ENDED SEPTEMBER 30, 2022 AND 2021

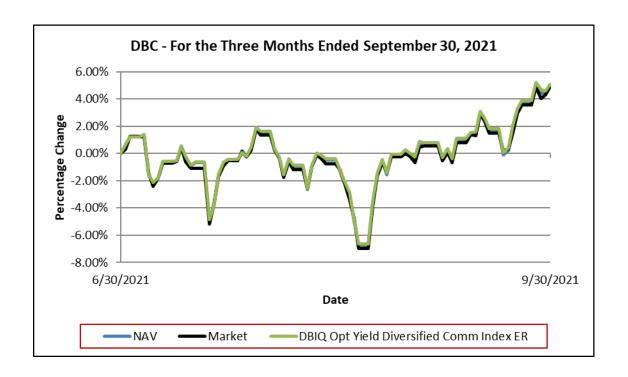
The following graphs illustrate the percentage changes in (i) the market price of the Shares (as reflected by the line "Market"), (ii) the Fund's NAV (as reflected by the line "NAV"), and (iii) the closing levels of the Index (as reflected by the line "DBIQ Opt Yield Diversified Comm Index ER"). Whenever the Treasury Income, Money Market Income and T-Bill ETF Income, if any, earned by the Fund exceeds Fund expenses, the price of the Shares generally exceeds the level of the Index primarily because the Share price reflects Treasury Income, Money Market Income and T-Bill ETF Income from the Fund's collateral holdings whereas the Index does not consider such income. There can be no assurances that the price of the Shares or the Fund's NAV will exceed the Index levels.

No representation is being made that the Index will or is likely to achieve closing levels consistent with or similar to those set forth herein. Similarly, no representation is being made that the Fund will generate profits or losses similar to the Fund's past performance or changes in the Index closing levels.

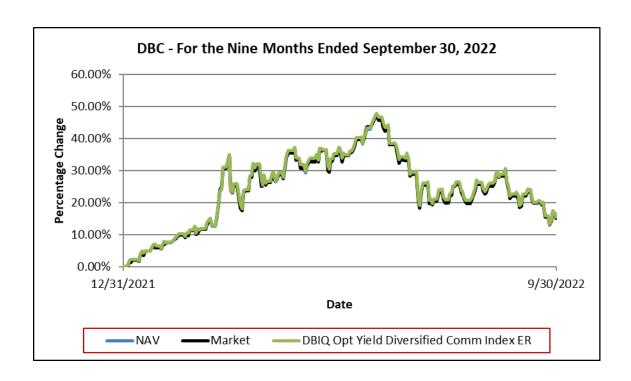
COMPARISON OF MARKET, NAV AND DBIQ OPTIMUM YIELD DIVERSIFIED COMMODITY INDEX ER FOR THE THREE AND NINE MONTHS ENDED SEPTEMBER 30, 2022 AND 2021



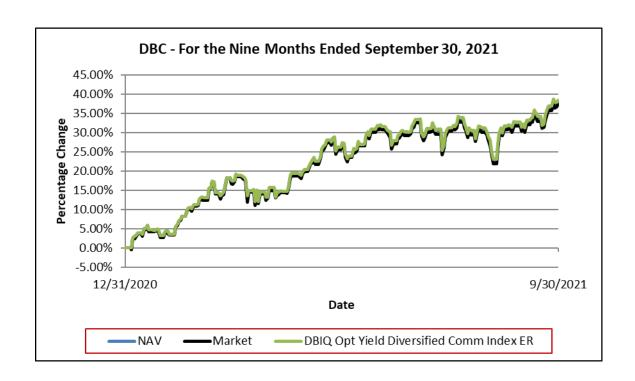
NEITHER THE PAST PERFORMANCE OF THE FUND NOR THE PRIOR INDEX LEVELS AND CHANGES, POSITIVE OR NEGATIVE, SHOULD BE TAKEN AS AN INDICATION OF THE FUND'S FUTURE PERFORMANCE.



NEITHER THE PAST PERFORMANCE OF THE FUND NOR THE PRIOR INDEX LEVELS AND CHANGES, POSITIVE OR NEGATIVE, SHOULD BE TAKEN AS AN INDICATION OF THE FUND'S FUTURE PERFORMANCE.



NEITHER THE PAST PERFORMANCE OF THE FUND NOR THE PRIOR INDEX LEVELS AND CHANGES, POSITIVE OR NEGATIVE, SHOULD BE TAKEN AS AN INDICATION OF THE FUND'S FUTURE PERFORMANCE.



NEITHER THE PAST PERFORMANCE OF THE FUND NOR THE PRIOR INDEX LEVELS AND CHANGES, POSITIVE OR NEGATIVE, SHOULD BE TAKEN AS AN INDICATION OF THE FUND'S FUTURE PERFORMANCE.

Performance Summary

DB Sugar Indices

DB Wheat Indices

AGGREGATE RETURNS

DB Zinc Indices

DB Ultra-Low Sulphur Diesel Indices

This Report covers the three and nine months ended September 30, 2022 and 2021. Past performance of the Fund is not necessarily indicative of future performance.

The Index is intended to reflect the change in market value of the Index Commodities. In turn, the notional amounts of each Index Commodity are broadly in proportion to historic levels of the world's production and stocks of such Index Commodities. The DBIQ Optimum Yield Diversified Commodity Index Total Return TM, (the "DBIQ-OY Diversified TRTM") consists of the Index plus 3-month United States Treasury Obligations returns. Past results of the Index and the DBIQ-OY Diversified TRTM are not necessarily indicative of future changes, positive or negative.

The section "Summary of the DBIQ-OY Diversified TRTM and Underlying Index Commodity Returns for the Three and Nine Months Ended September 30, 2022 and 2021" below provides an overview of the changes in the closing levels of the DBIQ-OY Diversified TRTM by disclosing the change in market value of each underlying component Index Commodity through a "surrogate" (and analogous) index that also reflects 3-month United States Treasury Obligations returns. Please note also that the Fund's objective is to track the Index (not the DBIQ-OY Diversified TRTM), and the Fund does not attempt to outperform or underperform the Index. The Index employs the optimum yield roll method with the objective of mitigating the negative effects of contango, the condition in which distant delivery prices for futures exceed spot prices, and maximizing the positive effects of backwardation, a condition opposite of contango.

Summary of the DBIQ-OY Diversified TRTM and Underlying Index Commodity Returns for the Three and Nine Months Ended September 30, 2022 and 2021

AGGREGATE RETURNS FOR INDICES IN THE DBIQ-OY DIVERSIFIED TR^{TM}

8.63

7.68

4.99

(0.47)

5.10%

(4.04)

60.60

18.62

(12.17)

16.63%

38.44

51.54

12.35

6.89

38.47%

Three Months Ended Nine Months Ended September 30. September 30, **Underlying Index** 2022 2021 2022 2021 **DB** Aluminum Indices (9.87)%13.32% (20.02)%39.59% DB Brent Crude Oil Indices (16.90)8.04 20.28 53.24 DB Copper Grade A Indices (8.49)(4.57)(21.90)16.16 **DB** Corn Indices 3.24 (7.84)15.74 23.71 **DB** Gold Indices (7.91)(1.07)(9.43)(8.13)DB Light Crude Oil Indices 13.37 (16.44)6.87 63.50 **DB** Natural Gas Indices 13.11 31.11 97.04 52.97 **DB RBOB Gasoline Indices** (17.93)6.47 13.51 60.20 **DB** Silver Indices (6.73)(15.95)(19.22)(16.93)**DB** Soybeans Indices (5.77)(10.21)8.61 13.01

(5.09)

(13.75)

1.85

(4.90)

(9.75)%

If the Fund's Treasury Income, Money Market Income and T-Bill ETF Income were to exceed the Fund's fees and expenses, the aggregate return on an investment in the Fund would be expected to outperform the Index and underperform the DBIQ-OY Diversified TRTM. The only difference between (i) the Index (the "Excess Return Index") and (ii) the DBIQ-OY Diversified TRTM (the "Total Return Index") is that the Excess Return Index does not include interest income from fixed income securities while the Total Return Index does include such a component. Thus, the difference between the Excess Return Index and the Total Return Index is attributable entirely to the interest income attributable to the fixed income securities reflected in the Total Return Index. The Total Return Index does not actually hold any fixed income securities. If the Fund's Treasury Income, Money Market Income and T-Bill ETF Income, if any, exceeds the Fund's fees and expenses, then the amount of such excess is expected to be distributed periodically. The market price of the Shares is expected to closely track the Excess Return Index. The aggregate return on an investment in the Fund over any period is the sum of the capital appreciation or depreciation of the Shares over the period, plus the amount of any distributions during the period. Consequently, the Fund's aggregate return is expected to outperform the Excess Return Index by the amount of the excess, if any, of the Fund's Treasury Income, Money Market Income and T-Bill ETF Income over its fees and expenses. As a result of the Fund's fees and expenses, however, the aggregate return on the Fund is expected to underperform the Total Return Index. If the Fund's fees and expenses were to exceed the Fund's Treasury Income, Money Market Income and T-Bill ETF Income, if any, the aggregate return on an investment in the Fund is expected to underperform the Excess Return Index.

FOR THE THREE MONTHS ENDED SEPTEMBER 30, 2022 COMPARED TO THE THREE MONTHS ENDED SEPTEMBER 30, 2021

Fund Share Price Performance

For the three months ended September 30, 2022, the NYSE Arca market value of each Share decreased from \$26.64 per Share to \$23.91 per Share. The Share price low and high for the three months ended September 30, 2022 and related change from the Share price on June 30, 2022 was as follows: Shares traded at a low of \$23.50 per Share (-11.79%) on September 26, 2022, and a high of \$27.01 per Share (+1.39%) on August 29, 2022. The total return for the Fund on a market value basis was -10.25%.

The Fund posted a significant loss in the third quarter of 2022, continuing the selloff from the end of Q2, as recession fears dominated investor's focus, denting market sentiment. Growing expectations for aggressive Federal Reserve rate hike plans overpowered strong fundamentals and geopolitical turbulence for energy commodities, the quarter's largest detractors. The exception was natural gas which soared in July and August leading up to Russia's indefinite halt of supplies to Europe, but prices also retraced in September as the summer's heatwaves ended and Europe filled up its storage, easing supply pressures. In addition to recession fears and the resulting U.S. dollar strength, the initial success of the Black Sea Grains Initiative served as a headwind for agricultural commodities and lockdowns in China continued to weigh on industrial metals.

For the three months ended September 30, 2021, the NYSE Arca market value of each Share increased from \$19.25 per Share to \$20.20 per Share. The Share price low and high for the three months ended September 30, 2021 and related change from the Share price on June 30, 2021 was as follows: Shares traded at a low of \$17.91 per Share (-6.96%) on August 20, 2021, and a high of \$20.20 per Share (+4.94%) on September 30, 2021. The total return for the Fund on a market value basis was 4.93%.

Commodities were slightly higher in the third quarter of 2021 with the largest contributors in energy, which continued its gains but not at the pace earlier in the year. Demand concerns arising from the rapid spread of the delta variant and the easing of OPEC supply cuts kept a lid on gains, while the Federal Reserve's plans to pullback pandemic stimulus measures led to some risk aversion. The exception was natural gas which soared to over 7-year highs on a looming energy crisis in China and Europe. Gains in industrial metals were limited to energy-intensive aluminum as China's Evergrande crisis dented demand outlooks for other metals – the country's property sector is a significant contributor to industrial metals demand. Finally, continued recovery in the US dollar and interest rates resulting from the Federal Reserve's growing hawkish tilt also made precious metals less appealing to hold.

Fund Share Net Asset Performance

For the three months ended September 30, 2022, the NAV of each Share decreased from \$26.61 per Share to \$23.93 per Share. Falling commodity futures contracts prices for Aluminum, Brent Crude Oil, Copper Grade A, Gold, Light Sweet Crude Oil, RBOB Gasoline, Soybeans, Silver, Sugar, Ultra-Low Sulphur Diesel and Zinc were partially offset by rising commodity prices for Corn, Natural Gas and Wheat during the three months ended September 30, 2022, contributing to an overall -10.35% decrease in the level of the Index and to a -9.75% decrease in the level of the DBIQ–OY Diversified TRTM. The total return for the Fund on a NAV basis was -10.07%.

Net income (loss) for the three months ended September 30, 2022 was \$(388.0) million, primarily resulting from \$16.6 million of income, net realized gain (loss) of \$(184.8) million, net change in unrealized gain (loss) of \$(212.2) million and net operating expenses of \$7.6 million.

For the three months ended September 30, 2021, the NAV of each Share increased from \$19.23 per Share to \$20.17 per Share. Rising commodity futures contracts prices for Aluminum, Brent Crude Oil, Light Crude Oil, Natural Gas, RBOB Gasoline, Sugar, Ultra-Low Sulphur Diesel and Wheat were partially offset by falling commodity futures contracts prices for Copper Grade A, Corn, Gold, Silver, Soybeans and Zinc during the three months ended September 30, 2021, contributing to an overall 5.09% increase in the level of the Index and to a 5.10% increase in the level of the DBIQ–OY Diversified TRTM. The total return for the Fund on a NAV basis was 4.89%.

Net income (loss) for the three months ended September 30, 2021 was \$114.7 million, primarily resulting from \$0.2 million of income, net realized gain (loss) of \$122.8 million, net change in unrealized gain (loss) of \$(2.9) million and net operating expenses of \$5.3 million.

FOR THE NINE MONTHS ENDED SEPTEMBER 30, 2022 COMPARED TO THE NINE MONTHS ENDED SEPTEMBER 30, 2021

Fund Share Price Performance

For the nine months ended September 30, 2022, the NYSE Arca market value of each Share increased from \$20.78 per Share to \$23.91 per Share. The Share price low and high for the nine months ended September 30, 2022 and related change from the Share price on December 31, 2021 was as follows: Shares traded at a low of \$20.89 per Share (+0.53%) on January 3, 2022, and a high of \$30.54 per Share (+46.98%) on June 9, 2022. The total return for the Fund on a market value basis was 15.06%.

Despite the significant sell off starting towards the end of Q2 and through Q3, the Fund maintained positive performance of over 15% year-to-date, down from over 28% at the end of Q2. While most, if not all, of the gains in agricultural commodities and metals

were wiped out in Q3 as recession fears weighed heavily on investor sentiment and US dollar strength dented export demand, energy commodities were able to keep most of its gains from the first half of the year. The deepening energy crisis in Europe and escalating punitive actions against Russia, in addition to Russia's retaliatory responses helped limit the downside from macro pressures in the third quarter.

For the nine months ended September 30, 2021, the NYSE Arca market value of each Share increased from \$14.70 per Share to \$20.20 per Share. The Share price low and high for the nine months ended September 30, 2021 and related change from the Share price on December 31, 2020 was as follows: Shares traded at a low of \$14.63 per Share (-0.48%) on January 4, 2021, and a high of \$20.20 per Share (+37.43%) on September 30, 2021. The total return for the Fund on a market value basis was 37.41%.

The Fund continued to post a strong year-to-date (YTD) return of nearly 40% led by energy and then agricultural commodities. The faster than expected recovery in energy demand following the gradual easing of lockdowns and growing vaccine optimism, amid supply deficits, rapidly tightened energy balances, pushing up prices across the energy complex – all the Fund's energy commodities rallied over 50% YTD. Agricultural commodities gained on adverse weather in South America and other key producing/exporting countries, coupled with growing Chinese feedstock demand as they worked to rebuild their hog herd following the massive outbreak of African swine fever. Finally, the post-pandemic recovery supported copper, which is often seen as the economic bellwether, and China's energy shortage helped the energy-intensive aluminum rally.

Fund Share Net Asset Performance

For the nine months ended September 30, 2022, the NAV of each Share increased from \$20.72 per Share to \$23.93 per Share. Rising commodity futures contracts prices for Brent Crude Oil, Corn, Light Sweet Crude Oil, Natural Gas, RBOB Gasoline, Soybeans, Ultra-Low Sulphur Diesel and Wheat were partially offset by falling commodity futures contracts prices for Aluminum, Copper Grade A, Gold, Silver, Sugar and Zinc during the nine months ended September 30, 2022, contributing to an overall 15.46% increase in the level of the Index and to a 16.63% increase in the level of the DBIQ–OY Diversified TRTM. The total return for the Fund on a NAV basis was 15.49%.

Net income (loss) for the nine months ended September 30, 2022 was \$449.2 million, primarily resulting from \$25.5 million of income, net realized gain (loss) of \$817.0 million, net change in unrealized gain (loss) of \$(369.2) million and net operating expenses of \$24.1 million.

For the nine months ended September 30, 2021, the NAV of each Share increased from \$14.66 per Share to \$20.17 per Share. Rising commodity futures contracts prices for Aluminum, Brent Crude Oil, Copper Grade A, Corn, Light Crude Oil, Natural Gas, RBOB Gasoline, Soybeans, Sugar, Ultra-Low Sulphur Diesel, Wheat and Zinc were partially offset by falling commodity futures contracts prices for Gold and Silver during the nine months ended September 30, 2021, contributing to an overall 38.43% increase in the level of the Index and to a 38.47% increase in the level of the DBIQ–OY Diversified TRTM. The total return for the Fund on a NAV basis was 37.59%.

Net income (loss) for the nine months ended September 30, 2021 was \$615.4 million, primarily resulting from \$0.6 million of income, net realized gain (loss) of \$400.6 million, net change in unrealized gain (loss) of \$227.9 million and net operating expenses of \$13.7 million.

Critical Accounting Estimates

The financial statements and accompanying notes are prepared in accordance with U.S. GAAP. The preparation of these financial statements relies on estimates and assumptions that impact the Fund's financial position and results of operations. These estimates and assumptions affect the Fund's application of accounting policies. In addition, please refer to Note 2 to the financial statements of the Fund for further discussion of the Fund's accounting policies and Item 7 – Management's Discussions and Analysis of Financial Condition and Results of Operations – Critical Accounting Estimates on Form 10-K for the year ended December 31, 2021.

There were no material estimates, which involve a significant level of estimation uncertainty and had or are reasonably likely to have had a material impact on the Fund's financial condition, used in the preparation of these financial statements.

ITEM 3. QUANTITATIVE AND QUALITATIVE DISCLOSURES ABOUT MARKET RISK.

INTRODUCTION

The Fund is designed to track the performance of the Index. The market sensitive instruments held by it are subject to the risk of trading loss. Unlike an operating company, the risk of market sensitive instruments is integral, not incidental, to the Fund's main line of business.

Market movements can produce frequent changes in the fair market value of the Fund's open positions and, consequently, in its earnings and cash flow. The Fund's market risk is primarily influenced by changes in the prices of commodities.

QUANTIFYING THE FUND'S TRADING VALUE AT RISK

Quantitative Forward-Looking Statements

The following quantitative disclosures regarding the Fund's market risk exposures contain "forward-looking statements" within the meaning of the safe harbor from civil liability provided for such statements by the Private Securities Litigation Reform Act of 1995 (set forth in Section 27A of the Securities Act and Section 21E of the Exchange Act). All quantitative disclosures in this section are deemed to be forward-looking statements for purposes of the safe harbor, except for statements of historical fact (such as the dollar amount of maintenance margin required for market risk sensitive instruments held at the end of the reporting period).

Value at Risk ("VaR") is a statistical measure of the value of losses that would not be expected to be exceeded over a given time horizon and at a given probability level arising from movement of underlying risk factors. Loss is measured as a decline in the fair value of the portfolio as a result of changes in any of the material variables by which fair values are determined. VaR is measured over a specified holding period (one day) and to a specified level of statistical confidence (99th percentile). However, the inherent uncertainty in the markets in which the Fund trades and the recurrence in the markets traded by the Fund of market movements far exceeding expectations could result in actual trading or non-trading losses far beyond the indicated VaR or the Fund's experience to date (i.e., "risk of ruin"). In light of these considerations, as well as the risks and uncertainties intrinsic to all future projections, the following VaR presentation does not constitute any assurance or representation that the Fund's losses in any market sector will be limited to VaR.

THE FUND'S TRADING VALUE AT RISK

The Fund calculates VaR using the actual historical market movements of the Fund's net assets.

The following table indicates the trading VaR associated with the Fund's net assets as of September 30, 2022.

				Ended
				September 30, 2022
			VaR*	Number of times
Description	Net Assets	Daily Volatility	(99 Percentile)	VaR Exceeded
Invesco DB Commodity Index Tracking Fund	\$ 3,024,732,688	1.40%	\$ 98,620,243	14

For the Nine Months

For the Voor Ended

The following table indicates the trading VaR associated with the Fund's net assets as of December 31, 2021.

				For the Tear Ended
				December 31, 2021
			VaR*	Number of times
Description	Net Assets	Daily Volatility	(99 Percentile)	VaR Exceeded
Invesco DB Commodity Index Tracking Fund	\$ 2,629,545,115	1.01%	\$ 61,875,931	13

^{*} The VaR represents the one-day downside risk, under normal market conditions, with a 99% confidence level. It is calculated using historical market moves of the Fund's net assets and uses a one year look back.

THE FUND'S NON-TRADING MARKET RISK

The Fund has non-trading market risk as a result of investing in short-term United States Treasury Obligations, T-Bill ETFs and money market mutual funds. The market risk represented by these investments is not expected to be material. Although the Fund purchases and sells shares of T-Bill ETFs on an exchange, it does not establish or liquidate those positions for trading purposes.

QUALITATIVE DISCLOSURES REGARDING PRIMARY TRADING MARKET RISK EXPOSURES

The following qualitative disclosures regarding the Fund's market risk exposures—except for those disclosures that are statements of historical fact—constitute forward-looking statements within the meaning of Section 27A of the Securities Act and Section 21E of the Exchange Act. The Fund's primary market risk exposures are subject to numerous uncertainties, contingencies and risks. Government interventions, defaults and expropriations, illiquid markets, the emergence of dominant fundamental factors, political upheavals, changes in historical price relationships, an influx of new market participants, increased regulation and many other factors could result in material losses as well as in material changes to the risk exposures of the Fund. The Fund's current market exposure may change materially. Investors may lose all or substantially all of their investment in the Fund.

The following were the primary trading risk exposures of the Fund as of September 30, 2022 by market sector:

ENERGY

Light Sweet Crude Oil

The price of light sweet crude oil is volatile and is affected by numerous factors. The level of global industrial activity influences the demand for light sweet crude oil. In addition, various other factors can affect the demand for light sweet crude oil, such

as weather, political events and labor activity. The supply of light sweet crude oil can be affected by many events, in particular, the meetings of the Organization of Petroleum Exporting Countries. Market expectations about events that will influence either demand or supply can cause prices for light sweet crude oil to fluctuate greatly. A significant amount of the world oil production capacity is controlled by a relatively small number of producers. Any large change in production by one of these producers could have a substantial effect on the price of light sweet crude oil.

Ultra-Low Sulphur Diesel (also commonly known as Heating Oil)

The price of Ultra-Low Sulphur Diesel is volatile and is affected by numerous factors. The level of global industrial activity influences the demand for Ultra-Low Sulphur Diesel. In addition, the seasonal temperatures in countries throughout the world can also heavily influence the demand for Ultra-Low Sulphur Diesel. Ultra-Low Sulphur Diesel is derived from crude oil and as such, any factors that influence the supply of crude oil may also influence the supply of Ultra-Low Sulphur Diesel.

Brent Crude Oil

The price of Brent Crude Oil is volatile and is affected by numerous factors. The price of Brent Crude Oil is influenced by many factors, including, but not limited to, the amount of output by oil producing nations, worldwide supply/stockpiles, weather, various geopolitical factors that cause supply disruptions (e.g., war, terrorism), global demand (particularly from emerging nations), currency fluctuations, and activities of market participants such as hedgers and speculators.

RBOB Gasoline

The price of RBOB Gasoline is volatile and is affected by numerous factors. The level of global industrial activity influences the demand for RBOB Gasoline. In addition, the demand has seasonal variations, which occur during "driving seasons" usually considered the summer months in North America and Europe. RBOB Gasoline is derived from crude oil and as such, any factors that influence the supply of crude oil may also influence the supply of RBOB Gasoline.

Natural Gas

The price of natural gas is volatile and is affected by numerous factors. The level of global industrial activity influences the demand for natural gas. In addition to the seasonal temperatures in countries throughout the world, any fluctuations in temperature may also heavily influence the demand for natural gas.

METALS

Gold

The price of gold is volatile and is affected by numerous factors. Gold prices float freely in accordance with supply and demand. The price movement of gold may be influenced by a variety of factors, including announcements from central banks regarding reserve gold holdings, agreements among central banks, purchases and sales of gold by central banks, other governmental agencies that hold large supplies of gold, political uncertainties, economic concerns such as an increase or decrease in confidence in the global monetary system, the relative strength of the U.S. dollar, interest rates and numerous other factors. Gold prices may also be affected by industry factors such as industrial and jewelry demand.

Silver

The price of silver is volatile and is affected by numerous factors. The largest industrial users of silver (e.g., photographic, jewelry, and electronic industries) may influence its price. A change in economic conditions, such as a recession, can adversely affect industries which are significant users of silver. In turn, such a negative economic impact may decrease demand for silver, and, consequently, its price. Worldwide speculation and hedging activity by silver producers may also impact its price.

Aluminum

The price of aluminum is volatile. The price movement of aluminum may be influenced by a variety of factors, including the level of global industrial activity and demand, especially relating to the transportation, packaging and building sectors, each of which significantly influences the demand, and in turn, the price of aluminum. Prices for aluminum are influenced by a number of factors including the level of economic activity in large aluminum consuming markets, political uncertainties, economic concerns and the rate of supply of new metal from producers. The production of aluminum is a power intensive process that requires large amounts of inexpensive power. Disruptions in the amount of energy available to aluminum producers could affect the supply of aluminum.

Zinc

The price of zinc is volatile and is affected by numerous factors. The price of zinc is primarily affected by the global demand for and supply of zinc. Demand for zinc is significantly influenced by the level of global industrial economic activity. The galvanized steel industrial sector is particularly important given that the use of zinc in the manufacture of galvanized steel accounts for approximately 50% of world-wide zinc demand. The galvanized steel sector is in turn heavily dependent on the automobile and construction sectors. An additional, but highly volatile component of demand, is adjustments to inventory in response to changes in economic activity and/or pricing levels. The supply of zinc concentrate (the raw material) has generally been dominated by China, Australia, North America and Latin America. The supply of zinc is also affected by current and previous price levels, which will

influence investment decisions in new mines and smelters. It is not possible to predict the aggregate effect of all or any combination of these factors.

Copper

The price of copper is volatile. The price of copper is primarily affected by the global demand for and supply of copper. Demand for copper is significantly influenced by the level of global industrial economic activity. Industrial sectors which are particularly important include the electrical and construction sectors. In recent years demand has been supported by strong consumption from newly industrializing countries, which continue to be in a copper-intensive period of economic growth as they develop their infrastructure (such as China). An additional, but highly volatile, component of demand is adjustments to inventory in response to changes in economic activity and/or pricing levels. Apart from the United States, Canada and Australia, the majority of copper concentrate supply (the raw material) comes from outside the Organization for Economic Cooperation and Development countries. Chile is the largest producer of copper concentrate. In previous years, copper supply has been affected by strikes, financial problems, political turmoil and terrorist activity.

AGRICULTURAL

Corn

The price of corn is volatile. The price movement of corn may be influenced by three primary supply factors: farmer planting decisions, climate, and government agricultural policies and three major market demand factors: livestock feeding, shortages or surpluses of world grain supplies, and domestic and foreign government policies and trade agreements. Additionally, the price movement of corn may be influenced by a variety of other factors, including weather conditions, disease, transportation costs, political uncertainties and economic concerns.

Wheat

The price of wheat is volatile. The price movement of wheat may be influenced by three primary supply factors: farmer planting decisions, climate, and government agricultural policies and three major market demand factors: food, shortages or surpluses of world grain supplies, and domestic and foreign government policies and trade agreements. Additionally, the price movement of wheat may be influenced by a variety of other factors, including weather conditions, disease, transportation costs, political uncertainties and economic concerns.

Soybeans

The price of soybeans is volatile. The price movement of soybeans may be influenced by a variety of factors, including demand, weather conditions, disease, crop production, transportation costs, political uncertainties and economic concerns.

Sugar

The price of sugar is volatile. The price movement of sugar may be influenced by a variety of factors, including demand, weather conditions, disease, crop production, transportation costs, political uncertainties and economic concerns.

QUALITATIVE DISCLOSURES REGARDING NON-TRADING MARKET RISK EXPOSURE

As noted above, the Fund has non-trading market risk as a result of investing in short-term United States Treasury Obligations, T-Bill ETFs and money market mutual funds. The market risk represented by these investments is not expected to be material.

QUALITATIVE DISCLOSURES REGARDING MEANS OF MANAGING RISK EXPOSURE

Under ordinary circumstances, the Managing Owner's exercise of discretionary power is limited to determining whether the Fund will make a distribution. Under emergency or extraordinary circumstances, the Managing Owner's use of its discretionary powers may increase. These special circumstances, for example, include the unavailability of the Index or certain natural or manmade disasters. The Managing Owner does not actively manage the Fund to avoid losses. The Fund only takes long positions in investments and does not employ "stop-loss" techniques.

ITEM 4. CONTROLS AND PROCEDURES.

Evaluation of Disclosure Controls and Procedures

Under the supervision and with the participation of the management of the Managing Owner, including Anna Paglia, its Principal Executive Officer, and Kelli Gallegos, its Principal Financial and Accounting Officer, Investment Pools, the Fund carried out an evaluation of the effectiveness of the design and operation of its disclosure controls and procedures (as defined in Rule 13a-15(e) or 15d-15(e) of the Securities Exchange Act of 1934, as amended (the "Exchange Act")) as of the end of the period covered by this Quarterly Report, and, based upon that evaluation, Anna Paglia, the Principal Executive Officer of the Managing Owner, and Kelli Gallegos, the Principal Financial and Accounting Officer, Investment Pools, of the Managing Owner, concluded that the Fund's disclosure controls and procedures were effective to provide reasonable assurance that information the Fund is required to disclose in

the reports that it files or submits with the Securities and Exchange Commission (the "SEC") under the Exchange Act is recorded, processed, summarized and reported, within the time periods specified in the SEC's rules and forms, and to provide reasonable assurance that information required to be disclosed by the Fund in the reports that it files or submits under the Exchange Act is accumulated and communicated to management of the Managing Owner, including its Principal Executive Officer and Principal Financial Officer, as appropriate to allow timely decisions regarding required disclosure.

Changes in Internal Control Over Financial Reporting

There has been no change in internal control over financial reporting (as defined in the Rules 13a-15(f) and 15d-15(f) of the Exchange Act) that occurred during the Fund's quarter ended September 30, 2022 that has materially affected, or is reasonably likely to materially affect, the Fund's internal control over financial reporting.

PART II. OTHER INFORMATION

Item 1. Legal Proceedings.

Not applicable.

Item 1A. Risk Factors.

Risk that Russia's Invasion of Ukraine May Result in Market Volatility that Could Adversely Affect the Fund's Performance

Following Russia's invasion of Ukraine in late February 2022, various countries, including the United States, Australia, Canada, the United Kingdom, Switzerland, Germany, France, and Japan, as well as NATO and the European Union, issued broad-ranging economic sanctions against Russia and Belarus. The resulting sanctions (and potential further sanctions in response to continued military activity), the potential for military escalation and other corresponding events, have had, and could continue to have, severe negative effects on regional and global economic and financial markets, including increased volatility, reduced liquidity and overall uncertainty. The negative impacts may be particularly acute in certain sectors. Russia may take additional counter measures or retaliatory actions (including cyberattacks), which could exacerbate negative consequences on global financial markets. The duration of ongoing hostilities and corresponding sanctions and related events cannot be predicted. Impacts from the conflict and related events may result in increased volatility in the value of Index Commodities and may have an adverse effect on the performance of the Fund and value of the Shares.

Item 2. Unregistered Sales of Equity Securities and Use of Proceeds.

- (a) There have been no unregistered sales of Shares. No Shares are authorized for issuance by the Fund under equity compensation plans.
 - (b) Not applicable.
- (c) Although the Fund did not redeem Shares directly from its shareholders, the Fund redeemed Creation Units from Authorized Participants during the three months ended September 30, 2022 as follows:

Period of Redemption	Total Number of Shares Redeemed	verage Price aid per Share
July 1, 2022 to July 31, 2022	24,400,000	\$ 25.40
August 1, 2022 to August 31, 2022	4,900,000	\$ 26.02
September 1, 2022 to September 30, 2022	17,100,000	\$ 24.80
Total	46,400,000	\$ 25.25

Item 3. Defaults Upon Senior Securities.

None.

Item 4. Mine Safety Disclosures.

Not applicable.

Item 5. Other Information.

None.

Item 6. Exhibits.

- 31.1 Certification required under Exchange Act Rules 13a-14 and 15d-14 (filed herewith)
- 31.2 Certification required under Exchange Act Rules 13a-14 and 15d-14 (filed herewith)
- 32.1 Certification of Principal Executive Officer pursuant to 18 U.S.C. Section 1350 as adopted pursuant to Section 906 of the Sarbanes-Oxley Act of 2002 (furnished herewith)
- 32.2 Certification of Principal Financial Officer pursuant to 18 U.S.C. Section 1350 as adopted pursuant to Section 906 of the Sarbanes-Oxley Act of 2002 (furnished herewith)
- Interactive data file pursuant to Rule 405 of Regulation S-T: (i) the Statements of Financial Condition of Invesco DB Commodity Index Tracking Fund September 30, 2022 and December 31, 2021 (Unaudited), (ii) the Schedule of Investments of Invesco DB Commodity Index Tracking Fund September 30, 2022 (Unaudited), (iii) the Schedule of Investments of Invesco DB Commodity Index Tracking Fund December 31, 2021 (Unaudited), (iv) the Statements of Income and Expenses of Invesco DB Commodity Index Tracking Fund For the Three and Nine Months Ended September 30, 2022 and 2021 (Unaudited), (v) the Statement of Changes in Shareholders' Equity of Invesco DB Commodity Index Tracking Fund For the Three Months Ended September 30, 2021 (Unaudited), (vii) the Statement of Changes in Shareholders' Equity of Invesco DB Commodity Index Tracking Fund For the Nine Months Ended September 30, 2022 (Unaudited), (viii) the Statement of Changes in Shareholders' Equity of Invesco DB Commodity Index Tracking Fund For the Nine Months Ended September 30, 2021 (Unaudited), (ix) the Statements of Cash Flows of Invesco DB Commodity Index Tracking Fund For the Nine Months Ended September 30, 2022 and 2021 (Unaudited), and (x) Notes to Unaudited Financial Statements of Invesco DB Commodity Index Tracking Fund September 30, 2022.
- 101.INS Inline XBRL Instance Document the instance document does not appear in the Interactive Data File because its XBRL tags are embedded within the Inline XBRL document
- 101.SCH Inline XBRL Taxonomy Extension Schema Document
- 101.CAL Inline XBRL Taxonomy Extension Calculation Linkbase Document
- 101.DEF Inline XBRL Taxonomy Extension Definition Linkbase Document
- 101.LAB Inline XBRL Taxonomy Extension Label Linkbase Document
- 101.PRE Inline XBRL Taxonomy Extension Presentation Linkbase Document
- The cover page of the Fund's Quarterly Report on Form 10-Q for the quarter ended September 30, 2022, formatted in Inline XBRL

SIGNATURES

Pursuant to the requirements of the Securities Exchange Act of 1934, the registrant has duly caused this report to be signed on its behalf by the undersigned thereunto duly authorized.

Invesco DB Commodity Index Tracking Fund

By: Invesco Capital Management LLC, its Managing Owner

By: /s/ Anna paglia

Name: Anna Paglia
Title: Principal Executive Officer

Dated: November 3, 2022 By: /S/ KELLI GALLEGOS

Dated: November 3, 2022

Name: Kelli Gallegos
Title: Principal Financial and Accounting Officer, Investm

Title: Principal Financial and Accounting Officer, Investment
Pools

CERTIFICATION OF PRINCIPAL EXECUTIVE OFFICER

I, Anna Paglia, certify that:

- 1. I have reviewed this Quarterly Report on Form 10-Q of Invesco DB Commodity Index Tracking Fund;
- 2. Based on my knowledge, this report does not contain any untrue statement of a material fact or omit to state a material fact necessary to make the statements made, in light of the circumstances under which such statements were made, not misleading with respect to the period covered by this report;
- 3. Based on my knowledge, the financial statements, and other financial information included in this report, fairly present in all material respects the financial condition, results of operations and cash flows of the registrant as of, and for, the periods presented in this report;
- 4. The registrant's other certifying officer and I are responsible for establishing and maintaining disclosure controls and procedures (as defined in Exchange Act Rules 13a-15(e) and 15d-15(e)) and internal control over financial reporting (as defined in Exchange Act Rules 13a-15(f) and 15d-15(f)) for the registrant and have:
 - (a) Designed such disclosure controls and procedures, or caused such disclosure controls and procedures to be designed under our supervision, to ensure that material information relating to the registrant, including its consolidated subsidiaries, is made known to us by others within those entities, particularly during the period in which this report is being prepared;
 - (b) Designed such internal control over financial reporting, or caused such internal control over financial reporting to be designed under our supervision, to provide reasonable assurance regarding the reliability of financial reporting and the preparation of financial statements for external purposes in accordance with generally accepted accounting principles;
 - (c) Evaluated the effectiveness of the registrant's disclosure controls and procedures and presented in this report our conclusions about the effectiveness of the disclosure controls and procedures, as of the end of the period covered by this report based on such evaluation; and
 - (d) Disclosed in this report any change in the registrant's internal control over financial reporting that occurred during the registrant's most recent fiscal quarter (the registrant's fourth fiscal quarter in the case of an annual report) that has materially affected, or is reasonably likely to materially affect, the registrant's internal control over financial reporting; and
- 5. The registrant's other certifying officer and I have disclosed, based on our most recent evaluation of internal control over financial reporting, to the registrant's auditors and the audit committee of the registrant's board of directors (or persons performing the equivalent functions):
 - (a) All significant deficiencies and material weaknesses in the design or operation of internal control over financial reporting which are reasonably likely to adversely affect the registrant's ability to record, process, summarize and report financial information; and
 - (b) Any fraud, whether or not material, that involves management or other employees who have a significant role in the registrant's internal control over financial reporting.

Dated: November 3, 2022 /s/ Anna Paglia

Anna Paglia

Principal Executive Officer of Invesco Capital Management, LLC, the Managing Owner

CERTIFICATION OF PRINCIPAL FINANCIAL OFFICER

- I, Kelli Gallegos, certify that:
- 1. I have reviewed this Quarterly Report on Form 10-Q of Invesco DB Commodity Index Tracking Fund;
- 2. Based on my knowledge, this report does not contain any untrue statement of a material fact or omit to state a material fact necessary to make the statements made, in light of the circumstances under which such statements were made, not misleading with respect to the period covered by this report;
- 3. Based on my knowledge, the financial statements, and other financial information included in this report, fairly present in all material respects the financial condition, results of operations and cash flows of the registrant as of, and for, the periods presented in this report;
- 4. The registrant's other certifying officer and I are responsible for establishing and maintaining disclosure controls and procedures (as defined in Exchange Act Rules 13a-15(e) and 15d-15(e)) and internal control over financial reporting (as defined in Exchange Act Rules 13a-15(f) and 15d-15(f)) for the registrant and have:
 - (a) Designed such disclosure controls and procedures, or caused such disclosure controls and procedures to be designed under our supervision, to ensure that material information relating to the registrant, including its consolidated subsidiaries, is made known to us by others within those entities, particularly during the period in which this report is being prepared;
 - (b) Designed such internal control over financial reporting, or caused such internal control over financial reporting to be designed under our supervision, to provide reasonable assurance regarding the reliability of financial reporting and the preparation of financial statements for external purposes in accordance with generally accepted accounting principles;
 - (c) Evaluated the effectiveness of the registrant's disclosure controls and procedures and presented in this report our conclusions about the effectiveness of the disclosure controls and procedures, as of the end of the period covered by this report based on such evaluation; and
 - (d) Disclosed in this report any change in the registrant's internal control over financial reporting that occurred during the registrant's most recent fiscal quarter (the registrant's fourth fiscal quarter in the case of an annual report) that has materially affected, or is reasonably likely to materially affect, the registrant's internal control over financial reporting; and
- 5. The registrant's other certifying officer and I have disclosed, based on our most recent evaluation of internal control over financial reporting, to the registrant's auditors and the audit committee of the registrant's board of directors (or persons performing the equivalent functions):
 - (a) All significant deficiencies and material weaknesses in the design or operation of internal control over financial reporting which are reasonably likely to adversely affect the registrant's ability to record, process, summarize and report financial information; and
 - (b) Any fraud, whether or not material, that involves management or other employees who have a significant role in the registrant's internal control over financial reporting.

Dated: November 3, 2022 /s/ Kelli Gallegos

Kelli Gallegos Principal Financial and Accounting Officer, Investment Pools, of Invesco Capital Management, LLC, the Managing Owner

CERTIFICATION PURSUANT TO 18 U.S.C. SECTION 1350 AS ADOPTED PURSUANT TO SECTION 906 OF THE SARBANES-OXLEY ACT OF 2002

The undersigned, Anna Paglia, Principal Executive Officer of Invesco Capital Management LLC, the Managing Owner of Invesco DB Commodity Index Tracking Fund (the "Fund"), hereby certifies pursuant to 18 U.S.C. Section 1350, as adopted pursuant to Section 906 of the Sarbanes-Oxley Act of 2002, that:

- (1) The Fund's Quarterly Report on Form 10-Q for the period ended September 30, 2022, as filed with the Securities and Exchange Commission on the date hereof (the "Quarterly Report"), fully complies with the requirements of Section 13(a) or 15(d) of the Securities Exchange Act of 1934, as amended;
- (2) The information contained in the Quarterly Report fairly presents, in all material respects, the financial condition and results of operations of the Fund; and
- (3) This certification accompanies the report to which it relates, is not deemed filed with the Securities and Exchange Commission and is not to be incorporated by reference into any filing of the Company under the Securities Act of 1933, as amended, or the Securities Exchange Act of 1934, as amended (whether made before or after the date of such report), irrespective of any general incorporation language contained in such filing.

Dated: November 3, 2022 /s/ Anna Paglia
Anna Paglia

Principal Executive Officer

CERTIFICATION PURSUANT TO 18 U.S.C. SECTION 1350 AS ADOPTED PURSUANT TO SECTION 906 OF THE SARBANES-OXLEY ACT OF 2002

The undersigned, Kelli Gallegos, Principal Financial and Accounting Officer, Investment Pools of Invesco Capital Management LLC, the Managing Owner of Invesco DB Commodity Index Tracking Fund (the "Fund"), hereby certifies pursuant to 18 U.S.C. Section 1350, as adopted pursuant to Section 906 of the Sarbanes-Oxley Act of 2002, that:

- (1) The Fund's Quarterly Report on Form 10-Q for the period ended September 30, 2022, as filed with the Securities and Exchange Commission on the date hereof (the "Quarterly Report"), fully complies with the requirements of Section 13(a) or 15(d) of the Securities Exchange Act of 1934, as amended;
- (2) The information contained in the Quarterly Report fairly presents, in all material respects, the financial condition and results of operations of the Fund; and
- (3) This certification accompanies the report to which it relates, is not deemed filed with the Securities and Exchange Commission and is not to be incorporated by reference into any filing of the Company under the Securities Act of 1933, as amended, or the Securities Exchange Act of 1934, as amended (whether made before or after the date of such report), irrespective of any general incorporation language contained in such filing.

Dated: November 3, 2022 /s/ Kelli Gallegos

Kelli Gallegos Principal Financial and Accounting Officer, Investment Pools